SUBSTANCE ABUSE AND CRIME PREVENTION ACT OF 2000

PROPOSITION 36

Annual Report 2003-2004

Alcohol and Drug Program Administration

County of Los Angeles Department of Health Services Public Health

March 2005

TABLE OF CONTENTS

EXECUTIVE SUMMARY

CHAPTER 1: SUBSTANCE ABUSE AND CRIME PREVENTION ACT OF 2000 – PROPOSITION 36

I.	WHA	AT IS PROPOSITION 36?	1
II.	PRC	POSITION 36 IMPLEMENTATION IN LOS ANGELES COUNTY	2
	A.	Program Implementation	3
		<i>i.</i> Court Processing	3
		<i>ii.</i> Probation Processing	3
		iii. Parole Processing	4
		<i>iv</i> . Treatment Delivery	5
		v. Data Collection and Reporting	7
		vi. Fiscal Plan	8
	B.	Program Oversight	8
		<i>i.</i> Los Angeles County Board of Supervisors	8
		ii. Community Input	8
	C.	Program Monitoring	10
	D.	Program Evaluation - Statewide SACPA Evaluation	10

CHAPTER 2: YEAR THREE IN REVIEW - FISCAL YEAR 2003-04

IV.	TREATMENT SERVICES	13
III.	ASSESSMENTS	13
II.	SENTENCED PARTICIPANTS	12
I.	DEFENDANT ELIGIBILITY DETERMINATIONS	12

PROPOSITION 36 ANNUAL REPORT 2003-2004

V.	PRO	POSITION 36 PROGRAM COMPLETIONS	15
VI.	ACTIVITIES		15
	A.	Enhancing Treatment Program	15
		<i>i.</i> Community Assessment Services Centers<i>ii.</i> Treatment Providers<i>iii.</i> Drug Testing	15 16 16
	B.	Enhancing the Treatment Courts and Probation eXchange (TCPX) Automated Information System	17
	C.	Continuing Regional Coordinating Council Meetings	17
	D.	Maintaining the Proposition 36 Helpline	18
	E.	Participating in Community Assessment Services Center Directors Meetings	18
	F.	Educating the Public	19

CHAPTER 3: TAKING A LOOK BACK – FISCAL YEAR 2001-02 THROUGH 2003-04

I.	A TH	IREE-YEAR COMPARISION	20
	A.	Defendant Eligibility Determinations	21
	B.	Sentenced Participants	21
	C.	Assessments	21
	D.	Treatment Services	21
	E.	Proposition 36 Program Completions	24
II.	A TH	IREE-YEAR TALLY	24
III.	THE	FIRST THREE YEARS	24

CHARTS AND TABLES

- Chart 1 Defendant Eligibility Determinations
- Chart 2 Sentenced Participants
- Chart 3 Assessments
- Chart 4 Placements
- Chart 5 Age of Participants
- Chart 6 Ethnicity/Race of Participants
- Chart 7 Primary Drug of Choice Reported by Participants
- Chart 8 Participants by Service Planning Areas
- Table 1Age of Participants
- Table 2
 Ethnicity/Race of Participants
- Table 3
 Primary Drug of Choice Reported by Participants
- Table 4Participants by Service Planning Areas

ATTACHMENTS

- I. Countywide Criminal Justice Coordination Committee Proposition 36 Task Force
- II. Proposition 36 Monitoring Courts
- III. Community Assessment Services Centers Directory
- IV. Summary of Treatment, Supervision and Aftercare Services Matrix
- V. Alcohol and Drug Program Administration Proposition 36 Contracted Programs
- VI. Proposition 36 Executive Steering Committee

The Substance Abuse and Crime Prevention Act of 2000, also known as Proposition 36, amended existing drug sentencing laws to require criminal defendants who are convicted of a non-violent drug offense to be placed in drug treatment as a condition of probation, instead of incarceration. Drug treatment was also required for State parolees convicted of a non-violent drug related violation of parole. To cover local costs for treatment programs and other necessary services, Proposition 36 appropriated statewide funding of \$120 million per year through Fiscal Year (FY) 2005-06, with an initial FY 2000-01 appropriation of \$60 million for planning and implementation. Los Angeles County received approximately \$30 million for FY 2003-04 and anticipates similar funding for subsequent fiscal years through FY 2005-06. Statewide implementation of Proposition 36 began on July 1, 2001.

Los Angeles County used a coordinated, collaborative approach in implementing Proposition 36 involving the Superior Court, District Attorney's Office, Public Defender's Office, Probation Department, Department of Health Services Alcohol and Drug Program Administration (ADPA), California Department of Corrections/Parole (Parole) and community-based treatment providers. The Board of Supervisors designated the Countywide Criminal Justice Coordination Committee Proposition 36 Implementation Task Force as the advisory group responsible for the development of policies and procedures for the implementation of Proposition 36. The ADPA was designated as the lead agency for Los Angeles County's Proposition 36 program.

For FY 2003-04, a total of 8,638 new defendants were either convicted and sentenced by the Court or ordered by Parole to participate in Proposition 36. Of the 8,638 defendants, the Community Assessment Services Centers (CASCs) provided assessment and treatment referral services to 7,388 participants. However, it should be noted that the CASCs actually had 25,342 contacts with Proposition 36 participants during this period because many participants returned to the CASCs approximately 2-3 times during their treatment. Of those new participants assessed by CASCs, 6,030 participants reported to a community-based treatment provider as instructed. Including those participants already in treatment at the start of the fiscal year, 15,013 participants received treatment during this time, a 37 percent increase from the previous year. At any given time, approximately 5,000 participants are receiving treatment services in Los Angeles County.

The proportion of Proposition 36 male to female participants (79 percent to 21 percent) was reflective of the overall criminal justice population. At 41 percent, Hispanics/Latinos remained the largest participant group. Methamphetamine remained the leading primary drug of choice. The geographical breakdown for participants from each Service Planning Area (SPA) was similar to last year. In addition to providing quality services to the largest number of Proposition 36 participants in the State of California, Los Angeles County continued its efforts by:

- Making funding adjustments to existing programs according to utilization trends
- Continuing Regional Coordinating Council meetings to enhance community involvement and ongoing communication and collaboration with the Proposition 36 stakeholders

- Maintaining the Proposition 36 Helpline to assist all involved Proposition 36 agencies and participants
- Participating in Community Assessment Services Center Directors Meetings
- Educating the public on Proposition 36 and its implementation/operations
- Maintaining the ADPA Proposition 36 Website
- Enhancing the Treatment Courts and Probation eXchange (TCPX) system for data collection and program evaluation

The goals for the coming years were to provide the highest quality of services to Proposition 36 participants, to improve participant reporting from Court to assessment to treatment, and to work on ensuring long-term funding for services after FY 2005-06.

CHAPTER ONE

SUBSTANCE ABUSE AND CRIME PREVENTION ACT OF 2000 – PROPOSITION 36

I. WHAT IS PROPOSITION 36?

On November 7, 2000, California voters passed the Substance Abuse and Crime Prevention Act of 2000, also known as Proposition 36. The purpose was to enhance public safety by reducing drug-related crime and preserving jail and prison space for violent offenders. Proposition 36 amended existing drug sentencing laws to require that adult criminal defendants who were convicted of possession, use, transportation for personal use, or being under the influence of a controlled substance be placed in drug treatment as a condition of probation, instead of incarceration. Proposition 36 also applied to State parolees convicted of non-violent drug offenses or drug-related parole violations. Eligible offenders received up to one year of drug treatment followed by six months of continuing care services. Vocational training, family counseling, literacy training, health, mental health, and other services were also provided. Proposition 36 allowed for the dismissal of charges upon successful completion of treatment.

Proposition 36 became effective on July 1, 2001 and made significant changes in the way many drug offenders were handled by both the criminal justice and treatment delivery systems. Court-supervised treatment, probation and/or parole were required for offenders as a means to break the cycle of drugs and crime, while still promoting public safety. Most non-violent offenders or parolees, who were convicted or found in violation of possession or under-the-influence offenses, were eligible to receive treatment in the community in lieu of incarceration. This represented a significant shift in the handling of this population and provided an opportunity for both the treatment delivery system and the criminal justice system to move toward a more holistic approach of handling substance abuse offenders. Proposition 36 specifically required that all treatment programs be licensed or certified by the California Department of Alcohol and Drug Programs (ADP).

The proposition appropriated statewide funding of \$120 million per year through Fiscal Year (FY) 2005-06 to cover the costs for treatment programs and other necessary services. An initial allocation of \$60 million was provided for FY 2000-01 for planning and implementation. Appropriated funding for Proposition 36 ends on June 30, 2006. However, the changes made by Proposition 36 to the drug sentencing laws were permanent.

Proposition 36 funds, by statute, cannot be used for the purpose of drug testing. The passage of Senate Bill (SB) 223¹ in 2001 provided \$8.4 million specifically for drug testing of Proposition 36 participants with the requirement that testing shall be used as a treatment tool.

¹ Senate Bill 223 (Chapter 721, Statutes of 2001)

II. PROPOSITION 36 IMPLEMENTATION IN LOS ANGELES COUNTY

Since its overwhelming approval by the Californian voters in November 2000, all Los Angeles County stakeholders have committed to successfully implement the Substance Abuse and Crime Prevention Act of 2000 (more commonly known as Proposition 36). Since its initial planning stage, all involved have worked diligently and collaboratively to advocate and preserve accountability, flexibility, quality treatment, appropriate supervision, and public safety.

On November 15, 2000, the Countywide Criminal Justice Coordination Committee (CCJCC) established the Proposition 36 Implementation Task Force to develop the planning process for a comprehensive system of care for drug offenders sentenced under the new law. The Task Force was comprised of approximately 60 members representing County and City criminal justice agencies, judicial officers, the Chief Administrative Office, various County Departments including Health Services, Probation, Mental Health, Public Social Services, Sheriff, and various drug treatment provider associations (*Attachment I*).

On February 20, 2001, the Board of Supervisors of the County of Los Angeles resolved the following:

- Designated the County of Los Angeles Department of Health Services Alcohol and Drug Program Administration (ADPA) as the lead agency for Los Angeles County's Substance Abuse and Crime Prevention Act of 2000 responsibilities;
- Designated the Countywide Criminal Justice Coordination Committee Proposition 36 Implementation Task Force as the advisory group responsible for the development of policy and procedures for the coordinated implementation of the Act among all involved County departments and the Court;
- Assured that the County of Los Angeles shall comply with the provisions of the Act and the California Code of Regulations, Title 9, Division 4, Chapter 2.5; and
- Assured that the County of Los Angeles has established a Proposition 36 trust fund and shall deposit all funds received into that trust fund.

With a County implementation plan approved annually by the California Department of Alcohol and Drug Programs (ADP), Los Angeles County received:

- Fiscal Year (FY) 2000-01 \$15.7 million for initial planning and implementation;
- FY 2001-02 \$31.2 million for Proposition 36 services and \$2.2 million for drug testing;

- FY 2002-03 \$30.3 million for Proposition 36 services and \$2.3 million for drug testing; and
- FY 2003-04 \$30.6 million for Proposition 36 services and \$2.3 million for drug testing.

The County expects to receive similar funding amounts for subsequent fiscal years through FY 2005-06, when funding for the initiative ends. The Proposition 36 funds were specifically earmarked to meet the statutory requirements for community-based drug treatment, probation supervision, court monitoring, and other related services.

A. Program Implementation

The successful implementation and ongoing operation of Proposition 36 in Los Angeles County required coordinated collaboration from the Court, ADPA, Probation Department, District Attorney's Office, Public Defender's Office, California Department of Corrections/Parole, and community-based treatment providers.

i. Court Processing

Following entering of a guilty plea or a finding of guilt at trial, defendants were ordered to designated Proposition 36 Monitoring Courts (*Attachment II*) responsible for sentencing, monitoring treatment progress, and, when necessary, conducting violation hearings to determine whether probation shall be revoked.

Once eligibility was determined, offenders were placed on formal probation and ordered to participate in Proposition 36 treatment services. Many of the Proposition 36 Monitoring Court bench officers were also experienced Drug Court judges. These bench officers had a keen understanding of different levels of treatment, the need to intensify treatment services, the use of drug testing as a therapeutic tool, and the provision of incentives to facilitate recovery. Active and consistent court supervision is essential to the success of the drug treatment services required by Proposition 36.

While Proposition 36 allowed the Court to sanction participants who were not amenable to treatment, it also provided an important incentive to those who successfully completed the treatment program. If there were no violations of probation, all fees and fines were paid, and the Court found reasonable cause to believe that a participant would not abuse controlled substances in the future, the Court was authorized to dismiss the case.

ii. Probation Processing

After the responsible Deputy District Attorney and the defense counsel screened a defendant, the Pretrial Services Division of the Probation Department assessed the

defendant's eligibility for Proposition 36. The Probation Department conducted a criminal history review to determine whether a defendant must be excluded from participation in Proposition 36 due to prior criminal convictions or concurrent charges.

Following conviction of eligible charges and the offender's willingness to participate in Proposition 36, the Court ordered the offender to report to one of the Community Assessment Services Centers (CASCs) for assessment and referral for treatment. Deputy Probation Officers (DPOs), who were co-located at the CASCs, provided participants with an orientation as to the terms and conditions of probation, and coordinated the initial provision of treatment and supervision services. Once a participant was interviewed by both treatment and probation staff at the CASC, he/she was immediately placed into a community-based treatment program. The participant was then ordered to return to Court within 30 days for monitoring for compliance with all Court-ordered conditions of probation and a review of the initial treatment plan.

Next, Probation supervision was transferred from the CASC DPO to a local area office DPO within 60 days. The supervising DPOs obtained information from the treatment providers on the participants' treatment progress, including drug-testing results, attendance at required counseling sessions and meetings, and other necessary information. The DPOs were also responsible for administering quarterly, random and observed drug tests. Progress reports were submitted separately by Probation to the Court on a quarterly basis, or as ordered by the Court according to risk assessment and ongoing compliance/non-compliance with set orders. All violations are reported to the Court by Probation within 72 hours. Based upon the charges, the average length of probation supervision was approximately 36 months, unless the participant's progress in treatment merited early termination and dismissal of his/her case.

iii. Parole Processing

During the first year of implementation, the Board of Prison Terms (BPT) was responsible for processing all Proposition 36 eligible parolees for assessment and progress monitoring. Since October 1, 2002, the California Department of Corrections (CDC) Parole and Community Services Division (Parole) assumed the supervision and monitoring responsibilities from the Board of Prison Terms (BPT). Parole remains in charge of identifying and screening eligible parolees for Proposition 36 treatment programs, making referrals to CASCs, and supervising parolees' treatment progress and compliance while in the community. Local Parole Agents directed eligible parolees to one of the CASCs for assessment and referral for treatment. The parolees were required to bring two documents (<u>Activity Report</u> and <u>Proposition 36 Waiver Form</u>) when reporting to the assigned CASC.

The treatment providers were required to submit a treatment plan within 30 days, progress reports on a quarterly basis to both Parole Agent and Board of Prison Terms, and results of positive drug tests within 24 hours of receipt.

Some parolees were also under Probation supervision for committing a new Proposition 36 eligible, non-violent drug offense. These participants were subject to the dual supervision of Parole and Probation regulations. The treatment providers were required to submit a treatment plan to the Court, Parole Agent, and DPO within 30 days and monthly progress reports, or as ordered by the Court. Finally, the treatment providers were required to notify the DPO, Parole Agent, and the Court of a positive drug test within 24 hours of receipt.

iv. Treatment Delivery

Assessment and Referrals

Proposition 36 regulations mandated that an array of comprehensive treatment services be available to all Proposition 36 participants. ADPA provided treatment services through a network of treatment and recovery agencies since the inception of Proposition 36.

The first step of treatment involved the ordering of the offender by the Court or Parole Agent to one of 11 Proposition 36 CASCs (*Attachment III*) for an assessment of addiction severity and treatment needs. These CASCs are located in the neighboring areas of those courts with the highest number of drug-related cases.

Professional counselors assessed each participant using the Addiction Severity Index (ASI), a nationally recognized tool used widely in the addiction treatment field, to determine the level of each person's substance abuse problems and other life situations. Following assessment, a referral was made to a Proposition 36 community-based treatment provider and an appointment to begin treatment was confirmed.

Service Planning Area (SPA) ²	CASC	Location
SPA 1 (Antelope Valley) SPA 2 (San Fernando Valley) SPA 3 (San Gabriel Valley) SPA 3 (San Gabriel Valley) SPA 3 (San Gabriel Valley) SPA 4 (Metro) SPA 5 (West)	Tarzana Treatment Center Tarzana Treatment Center Prototypes Prototypes Homeless Health Center Didi Hirsch	Lancaster Tarzana El Monte Pasadena Pomona Los Angeles Culver City
		•

² Established by the Children's Planning Council and approved by the Board of Supervisors in 1993, Service Planning Areas serve as the basic geographic structure for integrated planning, service coordination, data collection and information sharing.

SPA 6 (South) SPA 7 (Southeast) SPA 8 (Harbor/Long Beach) SPA 8 (Harbor/Long Beach)

Integrated Care System California Hispanic Commission Pico Rivera Behavioral Health Services Behavioral Health Services

Los Angeles Gardena Long Beach

Treatment Services

Proposition 36 specifically mandated up to one year of primary treatment services followed by six months of continuing services. Primary treatment services consisted of a three-level system increasing in duration and intensity, depending on the assessed severity of addiction, coupled with the criminal history risk assessment (Attachment IV). Treatment services for those who have a low level of severity included outpatient services (including a combination of individual, family, and group counseling sessions), self-help group meetings, and supplemental treatment services (which included literacy training, vocational guidance, mental health services, health services, and transitional housing). Treatment services for those participants assessed at mid to high severity levels consisted of more intensive services such as day treatment, residential detoxification, residential treatment, and narcotic replacement therapy, as indicated, in addition to the range of services provided to lower-level participants. Regardless of the treatment level, random and observed drug testing is conducted for all participants.

Continuing care services ordered by the Court followed the successful completion of the more intensive primary treatment services for participants at all levels. These services included:

- Documented continuation of ancillary services in a continuing care plan • that included monthly progress reports to the Court (copy to Probation and/or Parole) for six months;
- Mandatory attendance at no less than three self-help meetings or support groups per week;
- Voluntary attendance at treatment provider alumni group meetings; and
- One face-to-face group contact per month with the treatment provider to verify client participation.

The Monitoring Court bench officer, treatment provider, DPO, and/or Parole Agent worked in partnership to encourage a participant's ongoing involvement in treatment. The treatment plan and level of services were adjusted based on the participant's compliance or non-compliance with program requirements. Treatment providers were encouraged to communicate frequently with the Court, Probation, and/or Parole, and to use these entities as resources to assist with compliance.

During FY 2003-04, ADPA contracted with 101 certified and/or licensed treatment agencies that provided services at 226 sites throughout Los Angeles County (*Attachment V*). ADPA reviewed the utilization rate of all service contracts on a regular basis to ensure the appropriate and effective use of Proposition 36 funding.

Drug Testing

All Proposition 36 participants, regardless of their treatment level, were required to submit to random and observed drug testing as follows:

Level I	1 per week	
Level II	1 per week	
Level III	2 per week (first 8 weeks)	
	1 per week (9 th week and continuing for the duration of	
	treatment)	

Los Angeles County guidelines specifically required that testing be random and observed; all treatment staff must be trained on appropriate protocols and procedures for collection; and the chain of custody for urine samples must be maintained. In addition to drug testing conducted by the treatment providers, the Probation Department administered quarterly random and observed drug tests. Probation also conducted random tests at the request of the Court or treatment providers.

v. Data Collection and Reporting

The Treatment Court and Probation eXchange (TCPX), a sophisticated information collection, sharing, and transmission system, was specifically designed to accommodate the reporting and statistical needs for the Superior Court, Probation Department, treatment providers, and ADPA for the implementation of Proposition 36. The system featured a browser-based application designed to support client referrals, treatment operations, and the administrative requirements of Proposition 36. The system provided a computerized mechanism via internet/intranet for:

- Establishing electronic referrals from the Court to the Community Assessment Services Centers;
- Recording defendant treatment assessment information and submitting this information electronically to the Court;
- Assigning treatment provider(s) based on participants' needs;
- Standardizing progress reports and treatment plans;
- Electronically submitting reports to the Court; and
- Providing statistical information.

TCPX continued to expand statistical reporting capabilities and improve efficiency. Funding for TCPX was supported through the County's Proposition 36 allocation.

vi. Fiscal Plan

In order to fully utilize the funding allocated to Los Angeles County, the Proposition 36 Task Force adopted a five-year funding plan that allocated the funds as indicated below:

Total Projected State Funding for Los Angeles County (January 2001 through June 2006)	\$177,724,237
Projected Allocations:	
ADPA-Contracted Treatment Programs	\$141,619,413 (80.3%)
ADPA Program Monitoring	\$6,383,731 (3.6%)
Probation Services	\$22,719,099 (12.4%)
Management Information Systems/Data	
Collection	\$3,456,994 (1.9%)
Court Operations	\$3,545,000 (1.8%)

B. Program Oversight

i. Los Angeles County Board of Supervisors

The implementation of Proposition 36 required a coordinated and collaborative strategy between the Court, Probation, ADPA, other County agencies, the California Department of Corrections/Parole, community-based treatment providers, and other key stakeholders. The Los Angeles County Board of Supervisors established the Countywide Criminal Justice Coordination Committee (CCJCC) Proposition 36 Implementation Task Force as the official advisory group for the coordinated implementation of the program. A smaller working group, the Proposition 36 Executive Steering Committee, was established by the Task Force to guide the implementation and ongoing operation of Proposition 36 in Los Angeles County. The Steering Committee met on an adhoc basis and included representatives from the Court, Public Defender's Office, District Attorney's Office, Probation Department, Sheriff's Department, CCJCC, California Department of Corrections/Parole, ADPA, and representatives of the treatment provider network (*Attachment VI*).

ii. Community Input

Community input and involvement were critical pieces of the implementation and ongoing operation of Proposition 36. ADPA established four Regional Coordinating Councils in February 2002 to identify and address issues of local concern and to ensure communication between the community members and the Executive Steering Committee. The purpose of the Regional Coordinating Councils was to:

- Promote coordination, collaboration, and information-sharing among all the involved agencies;
- Enhance community involvement with the agencies;
- Provide a forum for sharing information and requesting direction from the Proposition 36 Executive Steering Committee; and
- Provide information and support to the various agencies as appropriate.

Due to the size of Los Angeles County, four separate councils were created to accommodate better participation:

- <u>North/Northeast</u> (Service Planning Areas 1 and 2): Antelope Valley, San Fernando Valley, and Santa Clarita Valley.
- <u>East/Southeast</u> (Service Planning Areas 3 and 7): San Gabriel Valley, Pomona, Santa Fe Springs, and Whittier.
- <u>Central/South</u> (Service Planning Areas 4 and 6): Metropolitan, and South Los Angeles.
- <u>West/South Bay/Long Beach</u> (Service Planning Areas 5 and 8): Long Beach, South Bay, and West Los Angeles.

Meetings of the four Regional Coordinating Councils are convened quarterly by ADPA in collaboration with Regional Court Coordinators. The Councils review and discuss the implementation and operation of Proposition 36 and address issues specific to each local area. The Councils are composed of representatives from the local branches of the Court, Public Defender's Office, District Attorney's Office, Probation, Parole, CASCs, treatment providers, and interested others. All meetings are open to the public.

Input from Regional Coordinating Councils provides an important resource for the Steering Committee when formulating systematic policies and procedures for a more efficient and effective Proposition 36 network in Los Angeles County. Discussing and brainstorming treatment-related and criminal justice issues/concerns provides an opportunity for all stakeholders to compare the similarities and differences in their operations and ultimately, helps to enhance the quality of services. The face-to-face interactions among all players contribute to improving communication and establishing a rapport that helped sustain Proposition 36 participants' involvement in the program.

C. Program Monitoring

The Board of Supervisors designated the Alcohol and Drug Program Administration (ADPA) as the County's lead agency, which was responsible for providing quality treatment services to all Proposition 36 participants.

The ADPA Contract Services Division was responsible for monitoring all Proposition 36 treatment providers and CASCs contracted by Los Angeles County. In addition to monitoring compliance with federal, State, and county laws, regulations, ordinances and contracts, the Contract Services Division used a standardized monitoring instrument to ensure compliance with the County's Proposition 36 Implementation Plan. A toll-free "Proposition 36 Help Line" was established to address issues, problems and questions from the Court, treatment providers, clients, and the public in a timely manner. The Help Line played a major role for the quality assurance of Proposition 36 services.

The TCPX automated information system also compiled information from a variety of sources to create a consolidated record for all Proposition 36 participants. The system provided the Court and County agencies with all required reports for processing Proposition 36 cases/participants as well as a variety of statistical reports. The TCPX system provided ADPA with the capability to obtain summary information on the number of participants by treatment levels, no-shows, dropouts, successful completions of assigned programs, and other management information to assess and evaluate each treatment provider's capability to provide timely treatment to Proposition 36 participants.

D. Program Evaluation – Statewide SACPA Evaluation

Proposition 36 specifically required that the California Department of Alcohol and Drug Programs contract with a public university to conduct a long-term, statewide evaluation project aimed at reviewing the effectiveness and financial impact of Proposition 36. The Integrated Substance Abuse Programs of the University of California, Los Angeles (UCLA-ISAP) was selected to conduct this evaluation. From the data collected by the counties, the UCLA-ISAP issued reports evaluating the effectiveness and fiscal impact of the program, including the implementation process, review of incarceration costs and changes in the crime rate, prison and jail construction, and welfare costs. The evaluation covers the period from the initiation of operations on July 1, 2001 through June 30, 2006.

Los Angeles County was chosen as one of ten Focus Counties selected for the statewide evaluation project. The selection of the Focus Counties was based on the following criteria:

- Mix of urban and rural counties;
- Broad geographic coverage of the state;
- Capabilities for collecting Proposition 36-relevant data; and
- Diversity of implementation strategies.

The scope and terms of collaboration between the Focus Counties and UCLA-ISAP were tailored to each County and designed to serve both the evaluation needs and county-specific purposes. As a Focus County, Los Angeles was responsible for facilitating contact with Proposition 36 participants, assisting UCLA-ISAP in accessing program data, and participating in stakeholder surveys and focus groups.

In addition to group meetings with focus counties, UCLA-ISAP also conducted an annual five-part survey of county stakeholders, which included Lead Agency, Alcohol and Drug Program Administration, Court, District Attorney, Probation, and Public Defender. The survey covered operating procedures, the number of participants, and the overall rating of program performance and collaborative efforts.

As part of the outcome evaluation, UCLA-ISAP plans to conduct phone interviews with approximately 2,000 participants (statewide) 12 months after their initial assessment. Some participants will be chosen to be interviewed in-person and paid for their participation. The majority of the face-to-face interviews (also randomly selected) will be conducted in Los Angeles County due to budgetary constraints and logistics. All 11 CASCs informed Proposition 36 participants of the statewide evaluation at the conclusion of their initial clinical assessment, which entailed an oral and written explanation of the evaluation activities, along with a postcard containing a toll-free phone number for reporting his/her contact information to UCLA-ISAP. Los Angeles County, as well as the other 57 counties, provided UCLA-ISAP with Proposition 36 participant data on a regular basis.

In addition to participating in the statewide evaluation of Proposition 36 conducted by UCLA-ISAP, Los Angeles County also evaluated its Proposition 36 program services as a subset of its Los Angeles County Evaluation Study (LACES). This study established an ongoing system for evaluating the effectiveness of County-contracted alcohol and drug treatment programs. UCLA-ISAP also served as the evaluator responsible for LACES. Progress reports on the LACES effort were posted on-line at <u>www.laces-ucla.org</u>.

CHAPTER TWO

YEAR THREE IN REVIEW – FISCAL YEAR 2003-04

I. DEFENDANT ELIGIBILITY DETERMINATIONS

During Fiscal Year (FY) 2003-04, the Probation Department's Pretrial Services Division conducted criminal history eligibility checks on 11,949 cases for defendants referred by the Court for Proposition 36 eligibility determinations. These checks involved intensive reviews of numerous automated criminal justice information systems, which determined participant eligibility under the State's legal requirements.

In FY 2003-04, the Pretrial Services Division began a process for pre-screening defendants prior to referral by the courts. During this period, 5,417 additional defendants, whose arrest charges were within the guidelines for Proposition 36 eligibility, were pre-assessed. The assessments were sent to the Court for bench officers' consideration of Proposition 36.

In addition, the Probation Department's Adult Investigations began a similar process to determine eligibility for Proposition 36 treatment during the course of their normal investigative duties. However, these screenings could not be enumerated at this time due to technical systems difficulties.

II. SENTENCED PARTICIPANTS

From July 1, 2003 through June 30, 2004, a total of 8,638 new offenders (participants) were convicted and sentenced by the Court, or were ordered by the California Department of Corrections/Parole (Parole) to participate in Proposition 36. These participants accounted for 10,029 cases:

- 9,471 cases (94%) sentenced by the Court
- 558 cases (6%) directly referred by Parole to Proposition 36

For those sentenced by the Court, the majority (66%) were felonies and the primary conviction charge was possession of a controlled substance.

Among the offenders sentenced by the Court, 680 cases were dual-supervision cases. These were parolees who sustained new arrests, were sentenced by the Court, and were placed on probation while still under Parole supervision.

During the period of FY 2003-04, Proposition 36 Monitoring Courts held 134,223 court sessions to monitor participants' progress in complying with Proposition 36 drug treatment program requirements, as well as conditions of probation.

III. ASSESSMENTS

For FY 2003-04, a total of 8,638 participants were ordered by the Court or Parole to report to one of the 11 Community Assessment Services Centers (CASCs). A total of 7,388 new participants reported as directed. This represented an 86 percent reporting compliance rate, an improvement over last year's 82 percent. The CASCs actually had 25,342 contacts with Proposition 36 participants to provide such services as assessments, evaluations, reevaluations, referrals and re-referrals. Many participants returned to the CASCs approximately 2-3 times during their period of treatment. The reasons for these multiple contacts included:

- Assessed for referral to appropriate treatment programs;
- Transferred to outpatient programs following successful completion of residential treatment; and
- Referred to new programs following Court-ordered referrals, changes in treatment level/modality, or unsatisfactory termination by previous treatment providers.

IV. TREATMENT SERVICES

During FY 2003-04, community-based treatment providers served a total of 15,013 participants (including those participants active in treatment at the beginning of FY 2003-04), which represented 17,860 treatment placements. At any given time, an average of 5,000 Proposition 36 participants were engaged in treatment services.

Gender

Males	11,784 (79%)
Females	3,229 (21%)

Age

18-20:	603 (4.0%)
21-25:	2,115 (14.1%)
26-30:	2,087 (13.9%)
31-35:	2,319 (15.4%)
36-40:	2,660 (17.7%)
41-45:	2,589 (17.2%)
46-50:	1,568 (10.4%)
51-55:	640 (4.3%)
56-60:	278 (1.9%)
61-65:	114 (0.8%)
Over 65:	40 (0.3%)

Ethnicity/Race

Hispanic/Latino White African American Asian and Pacific Islander American Indian Other	6,213 (41.4%) 4,227 (28.2%) 3,956 (26.4%) 276 (1.8%) 90 (0.5%) 251 (1.7%)	
Primary Drug of Choice		
Methamphetamine Cocaine Crack Cocaine Heroin Marijuana Alcohol Poly Drug Amphetamine PCP Other	5,251 (34.9%) $3,941 (26.3%)$ $1,606 (10.7%)$ $1,080 (7.2%)$ $947 (6.3%)$ $729 (4.9%)$ $520 (3.5%)$ $491 (3.3%)$ $256 (1.7%)$ $192 (1.2%)$	
Service Planning Areas		
 SPA 1 (Antelope Valley) SPA 2 (San Fernando Valley) SPA 3 (San Gabriel Valley) SPA 4 (Metro) SPA 5 (West) SPA 6 (South) SPA 7 (Southeast) SPA 8 (Harbor/Long Beach) 	541 (3.6%) 1,837 (12.2%) 3,340 (22.2%) 1,614 (10.8%) 637 (4.2%) 1,840 (12.3%) 2,418 (16.1%) 2,786 (18.6%)	
Levels of Conviction		
Felony Misdemeanor	9,836 (66%) 5,177 (34%)	

Residential and Outpatient Treatment Services

Residential	1,859 (12%)
Outpatient	13,154 (88%)

Probationers vs. Parolees

Probationers	14,117 (94%)
Parolees	896 (6%)
Primary Treatment	
Level I	5,766 (38.4%)
Level II	5,845 (38.9%)
Level III	3,402 (22.7%)

Continuing Care Treatment

A total of 2,221 participants were placed in the last phase of Proposition 36 treatment, continuing care, during FY 2003-04.

During the first three years of the program, the number of offenders involved in narcotic replacement therapy was low. However, Los Angeles County remained committed to offering narcotic replacement therapy services and outreach activities as elements of the continuum of services available to Proposition 36 program participants.

V. PROPOSITION 36 PROGRAM COMPLETIONS

In FY 2003-04, participants who completed the Proposition 36 program were as follows:

- 3,118 participants successfully completed treatment.
- Of those who successfully completed treatment, 1,759 participants petitioned the Court and had their cases dismissed.

VI. ACTIVITIES

A. Enhancing Treatment Program

i. Community Assessment Services Centers

During FY 2003-04, 11 Community Assessment Services Centers (CASCs) provided assessment and treatment referral services to 7,388 Proposition 36 participants, which resulted in 25,342 actual contacts. In May 2004, Prototypes took over the operations of the Pomona CASC, which was previously subcontracted with Tri City Mental Health Center. No service interruption occurred due to this change.

To enhance communication between CASCs and the Proposition 36 Monitoring Courts, each CASC established a Court Liaison position. When necessary, the Court Liaisons attended court hearings with clients and provided information to bench officers. Some Liaisons also conducted assessments at the courthouses. The majority of CASCs conducted meetings with their local bench officers on a regular basis, in addition to attending the Regional Coordinating Council meetings.

ii. Treatment Providers

The community-based treatment providers responded to the increase of clients and needed services in all modalities for the Proposition 36 program. During FY 2003-04, Proposition 36 treatment providers served a total of 15,013 clients, an increase of 37 percent from FY 2002-03. ADPA reviewed the utilization trends of all Proposition 36 services contracts and made adjustments accordingly to ensure the maximum utilization of Proposition 36 treatment resources. The treatment programs were also reviewed and monitored to ensure compliance with the treatment standards established for participants. These included (in addition to primary treatment services and narcotics replacement therapy) provision of job development training, and literacy and educational services.

iii. Drug Testing

As a treatment tool, treatment providers are mandated to conduct random and observed drug tests of all Proposition 36 participants based on protocols established by the treatment matrix. ADPA contracted with the Laboratory Corporation of America (LabCorp) for Proposition 36 drug testing. LabCorp was responsible for transporting, analyzing, and reporting the drug-testing results to all treatment providers within a specified time frame. LabCorp was also responsible for providing training and technical assistance.

LabCorp provided both laboratory-based and point-of-care tests. The lab-based urinalysis was a five-panel test, which includes: cannabinoids, cocaine, methamphetamines, opiates, and phencyclidine (PCP). While urinalysis was the primary type of drug testing, alternative testing (cups and dip sticks) was also acceptable. The point-of-care tests provided saliva alcohol strips, as well as test strips for barbiturates, benzodiazepines, methadone, cannabinoids, cocaine, opiates, methamphetamines, amphetamines, and phencyclidine.

During FY 2003-04, a total of 134,097 tests were conducted. Of these tests, 23,697 (or 11 percent) were positive for drug use. The providers were required to report all test results on the Treatment Courts and Probation eXchange (TCPX) system, and fax positive test results to the Court, Probation, and/or Parole within 24 hours of receipt.

LabCorp tests	117,649
Lab-based tests Positive tests: 8,559 (16%)	53,381
Point-of-care tests Positive tests: 4,571 (7%)	64,268
• Non-LabCorp tests Positive tests: 2,008 (12%)	16,448

B. Enhancing the Treatment Courts and Probation eXchange (TCPX) Automated Information System

The Treatment Courts and Probation eXchange (TCPX) system was developed as a browser-based, real-time application to support the client referral, treatment operational, and administrative requirements of the Proposition 36 program. The system linked community-based treatment providers at over 220 locations with the local courts, Community Assessment Services Centers, Probation Department, and ADPA, and allowed for the electronic and timely exchange of information.

ADPA established connections for re-located agencies, conducted TCPX trainings for new staff members of agencies and court personnel, and provided ongoing technical assistance to all users. In addition, the system was updated regularly to accurately reflect all Proposition 36 treatment providers along with levels and types of services. This tool aided the CASC staff in making referrals to treatment agencies, which were contracted by the County, and met the licensing and certification requirements established by the State.

A number of enhancements were added to TCPX during FY 2003-04, which included:

- Ability to access, by participant, number of treatment days by modality and by agency; and
- Electronic interface with the Court to receive and record Proposition 36 program completions.

C. Continuing Regional Coordinating Council Meetings

During FY 2003-04, sixteen Regional Coordinating Council meetings were conducted throughout Los Angeles County. Convened by ADPA at various public sites, attendance averaged at approximately 75-100 persons per meeting. The meetings served as a venue for receiving valuable input from key stakeholders and community groups, such as those affiliated with the California Campaign for New Drug Policies, to identify and resolve local implementation issues.

Feedback provided at the meetings was highly constructive and helpful in making program improvements. Attendees also gained better understanding of partnerships involved in implementing the County's Proposition 36 program. The meetings provided a systematic process for relaying issues to the Proposition 36 Executive Steering Committee for resolution and facilitated development or revision of Countywide policy and procedures.

Regular meeting agenda items included update reports by ADPA and roundtable discussions on topical issues between representatives of partner agencies, such as the Court, Laboratory Corporation of America (LabCorp), Probation, Parole, CASCs, treatment providers, and interested members of the general public. The agendas and meeting summaries were posted on the ADPA Proposition 36 web page. ADPA also maintained a calendar of all regional meetings on the web page.

D. Maintaining the Proposition 36 Helpline

During FY 2003-04, the ADPA Proposition 36 Helpline received more than 700 calls³. Eighty-seven percent of the calls were initiated by County-contracted treatment providers, eight percent from bench officers, and three percent from Proposition 36 participants. Two percent of the calls came from outside of Los Angeles County. Among the calls made by providers, the nature of inquiries consisted of the following:

- 20% treatment days;
- 11% drug testing;
- 10% Community Assessment Services Centers;
- 8% Treatment Courts and Probation eXchange (TCPX)-related policies and procedures;
- 7% treatment services matrix;
- 6% billing or budget issues; and
- 25% other Proposition 36-related issues.

E. Participating in Community Assessment Services Center Directors Meetings

ADPA staff participated in monthly meetings of the directors of the Community Assessment Services Centers (CASCs). These meetings allowed the CASC directors to share information regarding assessments, workload, and other issues related to Proposition 36 participants. Information was also provided on hard-to-place clients and those with special needs. Issues regarding the CASCs and requests for policy clarifications were shared with the Proposition 36 Task Force Executive Steering Committee and the Regional Coordinating Councils.

³ This number does not include many calls made directly to other ADPA divisions (Finance, Information Systems, Planning, and Program Development & Technical Assistance).

F. Educating the Public

The following activities were conducted during the past year to inform the public on the County's progress in implementing the program:

- ADPA staff members and the Executive Steering Committee participated in numerous conferences and meetings as a means for raising public awareness of the program.
- On February 2, 2004, the Proposition 36 Implementation Task Force held an annual meeting to review and discuss the second year of implementation in Los Angeles County. The Task Force also approved the <u>Proposition 36 Annual Report 2002-2003</u> for submission to the Countywide Criminal Justice Coordination Committee and the Board of Supervisors.
- The ADPA Proposition 36 web page (<u>www.lapublichealth.org/adpa</u>) provided updated information about the on-going implementation of Proposition 36. The web page featured a calendar with a meeting schedule for the Regional Coordinating Councils, meeting agendas and meeting summaries. The Annual County Plan, Proposition 36 reports, and general information were also posted. The web page provided updated Proposition 36-related information for all stakeholders, including County personnel, ADPA providers and participants, as well as for other organizations and individuals seeking a better understanding of Proposition 36, its implementation and operations.

Chapter Three

TAKING A LOOK BACK – FISCAL YEARS 2001-02 THROUGH 2003-04

I. A THREE-YEAR COMPARISON

	FY 01-02	FY 02-03	FY 03-04
Sentenced by Superior Court	8,889	8,925	7,641
Referrals Directly from Board of Prison	46	527	558
Terms			
Referrals from Out-of-County	320	384	439
Total Sentenced	9,255	9,836	8,638
Declined Participation	1,737	1,271	1,270
No Show/Bench Warrant Issued	229	453	331
Dismissals	19	5	13
Deferred Entry of Judgment	40	13	7
Admitted to Drug Court	29	10	4
Pending Court Action	1,098	811	568
Subtotal:	3,152	2,563	2,193
Sentenced Participants from Previous Fiscal Year	0	775	943
Appeared for Assessment	6,103	8,048	7,388
No Show/Bench Warrant Issued	81	232	126
Pending Arrival to Treatment Facility	32	348	53
Rejected and Re-referred to CASC	277	296	260
Referred Out-of-County	67	204	381
Referred to Veterans Administration	8	43	78
Referred to Mental Health	1	12	22
Specialty Services Required	0	10	0
Not Amenable to Treatment – Referred Back to Court	14	46	62
Declined Participation – Program	501	367	268
Terminated by Court	501	307	208
Subtotal:	991	1,669	1,358
Treatment Placement	5,112	6,379	6,030
Participants Who Received Treatment During Fiscal Year (includes active participants at start of Fiscal Year)	5,112	10,979	15,013

COMPARISON DATA "AT A GLANCE"

A. Defendant Eligibility Determinations

In Fiscal Year (FY) 2003-04, the Probation Department conducted criminal history checks on 17,366 cases for Proposition 36 eligibility that include defendants referred by the Court, as well as those pre-screened prior to referral by the Court. This represented a 27 percent increase from the 13,709 cases in FY 2002-03 and a 14 percent increase from 11,997 cases in FY 2001-02. See Chart 1.

B. Sentenced Participants

In FY 2003-04, a total of 8,638 new defendants (participants) were convicted and sentenced by the Court or were ordered by the California Department of Corrections/Parole to participate in Proposition 36. This was a 12 percent decrease from the 9,836 sentenced participants in FY 2002-03 and a 7 percent decrease from the 9,255 participants sentenced in FY 2001-02. See Chart 2.

C. Assessments

Of the 8,638 defendants convicted in FY 2003-04, the Community Assessment Services Centers (CASCs) provided assessment and treatment referral services to 7,388 Proposition 36 participants ordered by either the Court or Parole, resulting in 25,342 contacts. In FY 2002-03, CASCs conducted assessment and treatment referral services for 8,048 participants, resulting in 26,869 contacts. Participants decreased by 8 percent and contacts by 6 percent. In FY 2001-02, CASCs conducted assessment and treatment referral services for 6,103 participants, resulting in 11,424 contacts. While the number of participants decreased slightly in FY 2003-04, the reporting rate for assessments increased from 82 percent to 86 percent. See Chart 3.

D. Treatment Services

Of the 7,388 new participants assessed in FY 2003-04, a total of 6,030 (82 percent) reported to community-based treatment provider as ordered. In terms of actual services provided during FY 2003-04, Proposition 36 treatment providers served a total of 15,013 participants (including those participants active in treatment at the beginning of FY 2003-04).

Of the 8,048 new participants assessed in FY 2002-03, a total of 6,379 (79 percent) reported to treatment services. The volume of actual services given in FY 2002-03 by Proposition 36 treatment providers was a total of 10,979 participants (including those participants active in treatment at the beginning of FY 2002-03.

Of the 6,103 new participants assessed during FY 2001-02, the first year of implementation, a total of 5,112 (84 percent) reported to treatment services. There was a increase of 37 percent in terms of actual services provided from 10,979 in FY 2002-03 to 15,013 in FY 2003-04. The reporting rate for treatment services also increased from 79 percent to 82 percent. See Charts 3 and 4.

Gender of Participants

While the number of Proposition 36 participants receiving treatment services increased in number over the past three fiscal years, the relative gender percentages of participants remained constant as follows:

	FY 2001-02	FY 2002-03	FY 2003-04
Female	1,098 (21%)	2,302 (21%)	3,229 (21%)
Male	4,014 (79%)	8,677 (79%)	11,784 (79%)

Age of Participants

The relative percentages of participants by age changed very little across the first three fiscal years. The largest number of participants remained between ages 36 and 40 for all three years. See Chart 5 and Table 1.

Ethnicity/Race of Participants

For all three fiscal years, Hispanics/Latinos comprised the largest ethnic group/race among participants at about 40 percent, followed by Whites (28 percent) and African Americans (27 percent). See Chart 6 and Table 2.

Primary Drug of Choice Among Participants

Methamphetamine remained the most prevalent primary drug of choice reported by program participants across all three fiscal years (33 percent). The percentage of participants reporting methamphetamine as the primary drug of choice increased from 29.9 percent in FY 2001-02 to 34.9 percent in FY 2003-04. See Chart 7 and Table 3.

Primary Treatment Services

The largest number of participants received Level II services across all three fiscal years. However, the percentage of participants placed in Level II decreased while the percentage of participants place in Level I increased somewhat during FY 2003-04.

	FY 2001-02	FY 2002-03	FY 2003-04
Level I	1,926 (37.7%)	4,022 (36.6%)	5,766 (38.4%)
Level II	2,057 (40.2%)	4,654 (42.4%)	5,845 (38.9%)
Level III	1,129 (22.1%)	2,303 (21.0%)	3,402 (22.7%)

Outpatient and Residential Treatment Services

The relative percentages of participants admitted to outpatient (88 percent) and residential (12 percent) treatment services remained constant across the first three fiscal years. Less than one percent of participants received narcotic replacement therapy (Included as an outpatient treatment service).

	FY 2001-02	FY 2002-03	FY 2003-04
Outpatient	4,451 (87%)	9,645 (88%)	13,154 (88%)
Residential	661 (13%)	1,334 (12%)	1,859 (12%)

Number of Participants by Service Planning Area (SPA)

Across the first three fiscal years, the largest numbers of Proposition 36 participants were assessed and received treatment services in SPA 3 (San Gabriel Valley). See Chart 8 and Table 4 for the number and percentages of participants by SPA.

Levels of Conviction

The proportion of felony versus misdemeanor convictions among Proposition 36 participants remained at 2:1 across the first three fiscal years.

	FY 2001-02	FY 2002-03	FY 2003-04
Felony	3,600 (70%)	7,146 (65%)	9,836 (66%)
Misdemeanor	1,512 (30%)	3,833 (35%)	5,177 (34%)

Supervision (Probation versus Parole)

The numbers and percentages of participants supervised by Probation or Parole were as follows:

	FY 2001-02	FY 2002-03	FY 2003-04
Probation	5,066 (99%)	10,452 (95%)	14,117 (94%)
Parole	46 (1%)	527 (5%)	896 (6%)

Parolees were those participants referred directly from the California Department of Corrections. The Los Angeles County Probation Department was responsible for participants under dual Parole and Probation supervision. Notable trends included the following:

Parolees:

- The total number of parolees increased by 1,046 percent from FY 2001-02 to FY 2003-03.
- The total number of parolees increased by 70 percent from FY 2002-03 to FY 2003-04.

Probationers:

- The total number of probationers increased by 106 percent from FY 2001-02 to FY 2002-03.
- The total number of probationers increased by 35 percent from FY 2002-03 to FY 2003-04.

E. Participants Successfully Completing a Treatment Program

There was an increase of 140 percent in the number of participants successfully completing a treatment program from FY 2001-02 to FY 2002-03 and an increase of 160 percent from FY 2002-03 to FY 2003-04. Comparing the first two fiscal years, the number of participants successfully completing treatment and subsequently receiving case dismissals by the Court increased by 750 percent. From FY 2002-03 to FY 2003-04, participants completing treatment and subsequently receiving case dismissals by the Court increased by 750 percent.

Total number of Participants Successfully Completing a Treatment Program

	FY 2001-02	FY 2002-03	FY 2003-04
Total Number of	500	1,199	3,118
Participants			

<u>Total Number of Participants with Case Dismissals Following Treatment Program</u> <u>Completion</u>

	FY 2001-02	FY 2002-03	FY 2003-04
Total Number of	60	510	1,759
Participants			

<u>Average Number of Treatment Days Per Participant Successfully Completing a</u> <u>Treatment Program</u>

	FY 2001-02	FY 2002-03	FY 2003-04
Average Number of	461 days	405 days	442 days
Days			

II. A THREE-YEAR TALLY (July 1, 2001 to June 30, 2004)

Since the program's inception on July 1, 2001, a total of 21, 539 drug offenders were assessed and referred for Proposition 36 treatment services and a total of 17,521 reported to community-based treatment providers as ordered by the Court or Parole. The overall show rate for treatment during the first three years was 81 percent.

Of the 17,521 participants who entered treatment up to June 30, 2004, a total of 4,817 completed treatment and 4,853 participants were still actively receiving treatment services. For those participants completing treatment, a total of 2,329 also petitioned the Court and had their cases dismissed.

III. CONCLUSION: THE FIRST THREE YEARS ... AND BEYOND 2006

Despite facing significant challenges, Los Angeles County successfully implemented Proposition 36. From voter passage of the initiative in November 2000 to the mandated implementation deadline of July 1, 2001, the County had only seven months to make major changes to long-established procedures for handling drug offenders in both the criminal justice and drug treatment service systems. Due to the earlier establishment of the County's Drug Court Program, a system for communication and collaboration was already in place. It was this foundation that allowed for the rapid planning and implementation of a countywide Proposition 36 program. The use of dedicated courts, co-location of various initial assessment and probation services, an automated information and reporting system, and continuous communication among key stakeholders were all critical elements contributing to the many significant milestones and achievements accomplished by the County partners and stakeholders.

ADPA in partnership with the Executive Steering Committee were engaged in efforts to systematically compile and analyze program data, such as participant recidivism and rearrests, as a means for improving program management and operations. At the time of this report, the overall data from the program were still evolving, and participant data were in the early stages of review. However, the County clearly met the mandate of the law to provide comprehensive treatment services for drug offenders who would otherwise likely be incarcerated due to their substance abuse problems.

While the actual number of referrals of participants decreased slightly in FY 2003-04, the overall number of persons receiving treatment services continued to increase. At any given time, approximately 5,000 persons were being treatment for substance abuse problems under the umbrella of Proposition 36.

Although the mandate for Proposition 36 drug treatment services continues indefinitely, the specific funding for the program ends on June 30, 2006. With less than two years of funding remaining, the Los Angeles County Proposition 36 Task Force is presently working closely with stakeholders in Los Angeles County and throughout California to implement the necessary measures to ensure continuation of the program.

CHARTS AND TABLES

Chart 1. Defendant Eligibility Determinations

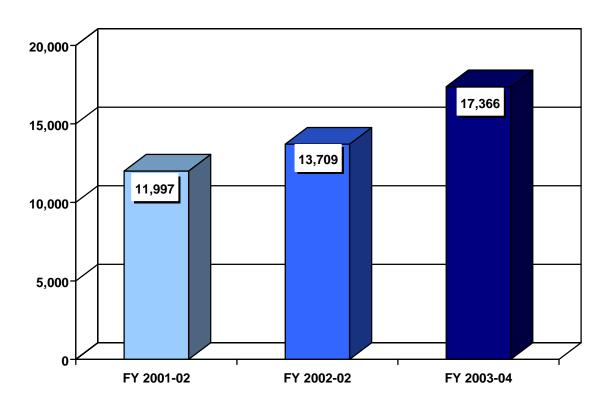


Chart 2. Sentenced Participants

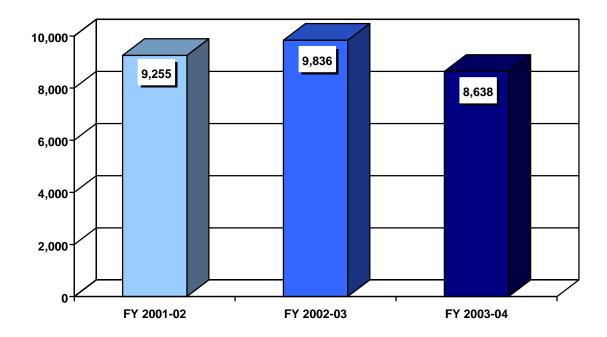


Chart 3. Assessments

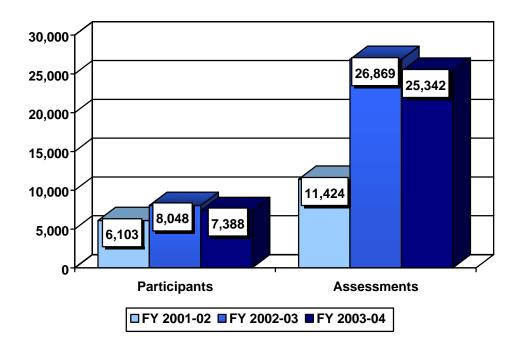


Chart 4. Placements

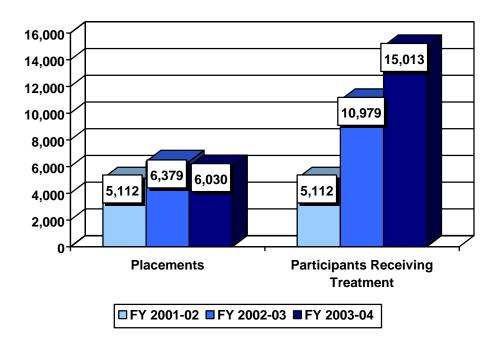


Chart 5. Age of Participants

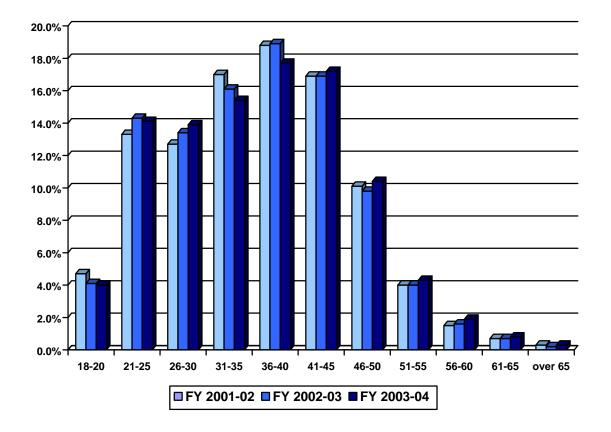


 Table 1. Age of Participants

Age Group	FY 2001-02	FY 2002-03	FY 2003-04
18-20	224 (4.7%)	488 (4.1%)	603 (4.0%)
21-25	680 (13.3%)	1,570 (14.3%)	2,115 (14.1%)
26-30	650 (12.7%)	1,466 (13.4%)	2,087 (13.9%)
31-35	872 (17.0%)	1,768 (16.1%)	2,319 (15.4%)
36-40	963 (18.8%)	2,072 (18.9%)	2,660 (17.7%)
41-45	867 (16.9%)	1,857 (16.9%)	2,589 (17.2%)
46-50	517 (10.1%)	1,076 (9.8%)	1,568 (10.4%)
51-55	209 (4.0%)	441 (4.0%)	640 (4.3%)
56-60	77 (1.5%)	175 (1.6%)	278 (1.9%)
61-65	39 (0.7%)	80(0.7%)	114 (0.8%)
Over 65	14 (0.3%)	26 (0.2%)	40 (0.3%)

Chart 6. Ethnicity/Race of Participants

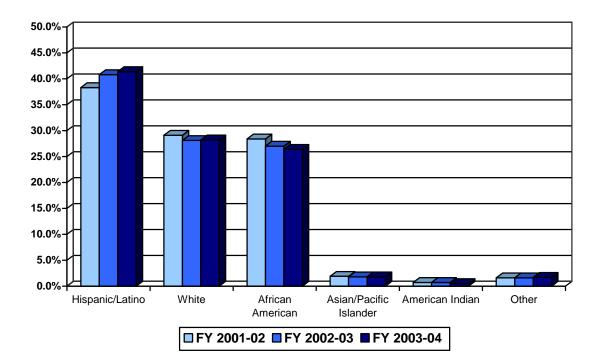
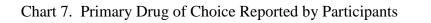


Table 2. Ethnicity/Race of Participants

Ethnicity/Race	FY 2001-02	FY 2002-03	FY 2003-04
Hispanic/Latino	1,957 (38.3%)	4,474 (40.8%)	6,231 (41.4%)
White	1,489 (29.1%)	3,089 (28.1%)	4,227 (28.2%)
African American	1,453 (28.4%)	2,961 (27.0%)	3,956 (26.4%)
Asian/Pacific Islander	96 (1.9%)	203 (1.8%)	276 (1.8%)
American Indian	34 (0.7%)	80(0.7%)	90 (0.5%)
Other	83 (1.6%)	172 (1.6%)	251 (1.7%)



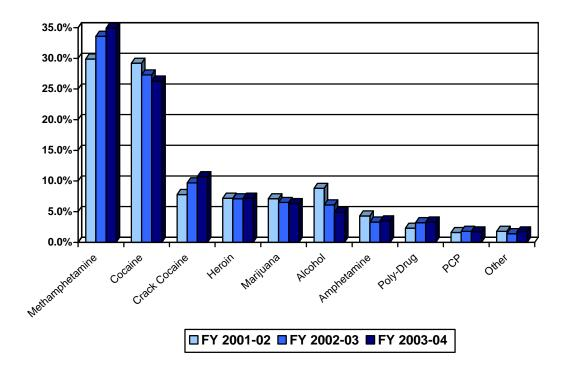


Table 3. Primary Drug of Choice Reported by Participants

Drug Name	FY 2001-02	FY 2002-03	FY 2003-04
Methamphetamine	1,527 (29.9%)	3,692 (33.6%)	5,251 (34.9%)
Cocaine	1,491 (29.2%)	2,996 (27.3%)	3,941 (26.3%)
Crack cocaine	400 (7.8%)	1,068 (9.7%)	1,606 (10.7%)
Heroin	370 (7.2%)	774 (7.1%)	1,080 (7.2%)
Marijuana	365 (7.1%)	713 (6.5%)	947 (6.3%)
Alcohol	452 (8.8%)	664 (6.1%)	729 (4.9%)
Amphetamine	222 (4.3%)	366 (3.3%)	491 (3.3%)
Poly-drug	115 (2.3%)	355 (3.2%)	520 (3.5%)
PCP	79 (1.6%)	195 (1.8%)	256 (1.7%)
Other	91 (1.8%)	156 (1.4%)	192 (1.2%)

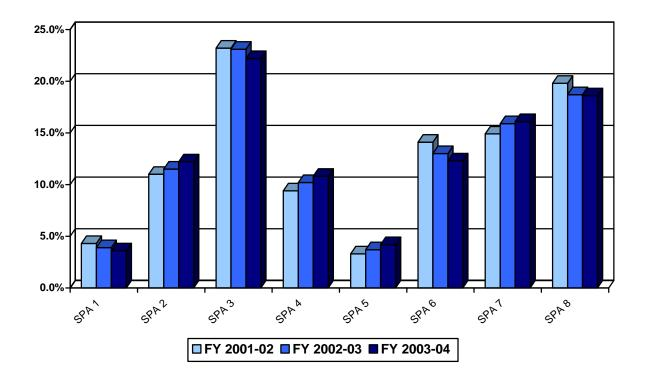


Chart 8. Participants by Service Planning Areas (SPAs)

Table 4. Participants by Service Planning Areas (SPAs)

Service Planning Areas	FY 2001-02	FY 2002-03	FY 2003-04
SPA 1 (Antelope Valley)	222 (4.3%)	429 (3.9%)	541 (3.6%)
SPA 2 (San Fernando Valley	563 (11.0%)	1,259 (11.5%)	1,837 (12.2%)
SPA 3 (San Gabriel Valley)	1,185 (23.2%)	2,543 (23.1%)	3,340 (22.2%)
SPA 4 (Metro)	481 (9.4%)	1,120 (10.2%)	1,614 (10.8%)
SPA 5 (West)	170 (3.3%)	407 (3.7%)	637 (4.2%)
SPA 6 (South)	721 (14.1%)	1,428 (13.0%)	1,840 (12.3%)
SPA 7 (Southeast)	758 (14.9%)	1,745 (15.9%)	2,418 (16.1%)
SPA 8 (Harbor/Long Beach)	1,012 (19.8%)	2,048 (18.7%)	2,786 (18.6%)

Countywide Criminal Justice Coordination Committee

Proposition 36 Implementation Task Force

<u>Roster</u> 2003-04

LOS ANGELES SUPERIOR COURT

LUNA, Ana Maria, CHAIR Judge

ADAJIAN, Jacob Judge

BARELA, Henry Judge

CHRISTIAN, Deborah Judge

DEVOE, Cathrin Commissioner

DIAZ, Rudolph Judge

DESHAZER, Ellen Judge

DIFRANK, Loren Commissioner

GLADSTEIN, Martin Commissioner

GRODIN, Thomas Commissioner

HOGUE, Amy D. Judge

KLEIN, Ross Commissioner

MABREY, Paula Judge

MORENO, Armando Judge

MULVILLE, Harold Commissioner

PETERS, Anthony Commissioner

RODRIQUEZ, Jose A. Commissioner

SERIO, Collette Commissioner

SMERLING, Terry Judge

STROBEL, Mary H. Judge

TYNAN, Michael Judge

VICENCIA, Michael Judge

CICHY, Susan Central Administrator, Criminal Courts

JAUREGUI, Theresa Staff Attorney

DEPARTMENT OF HEALTH SERVICES ALCOHOL AND DRUG PROGRAM ADMINISTRATION

OGAWA, Patrick L. Director

CHIEF ADMINISTRATIVE OFFICE

HARPER, Sharon Senior Assistant Administrative Officer

DISTRICT ATTORNEY'S OFFICE

RUBIN, Lael R. Deputy District Attorney

ALTERNATE PUBLIC DEFENDER

CHEW, Robyn Deputy Alternate Public Defender

SHERIFF'S DEPARTMENT

JACKSON, Charles Chief

LOS ANGELES COUNTY POLICE CHIEFS' ASSOCIATION

HARREN, James Chief, Azusa Police Department

DEPT OF COMMUNITY AND SENIOR SERVICES

FORMAN, Adine Chief of State Government Relations

MENTAL HEALTH DEPARTMENT

SOUTHARD, Marvin J., D.S.W. Director

INTERNAL SERVICES DEPARTMENT

KRUEGER, John Division Manager, Information Systems Support Division

<u>COUNTYWIDE CRIMINAL JUSTICE</u> COORDINATION COMMITTEE (CCJCC)

SHUTTLEWORTH, Peggy Executive Director

COUNTY COUNSEL

TRASK, Gordon W. Deputy County Counsel

PUBLIC DEFENDER'S OFFICE

JUDGE, Michael P. Public Defender

PROBATION DEPARTMENT

DAVIES, David M. Chief, Adult Field Services Bureau

LOS ANGELES POLICE DEPARTMENT

PANNELL, Willie Commander

DEPARTMENT OF CORRECTIONS

MARTINEZ, Alfred Acting Regional Administrator

DEPARTMENT OF PUBLIC SOCIAL SERVICES

GARCIA, Sandra Program Director, Supportive Services

AUDITOR-CONTROLLER

NAIMO, John Chief, Accounting Division

NARCOTICS AND DANGEROUS DRUGS COMMISSION

GENTILE, Lawrence Commissioner

INDIGENT CRIMINAL DEFENSE APPOINTMENTS

DREYFUSS, Cathy Directing Attorney, Los Angeles County Bar Association

GLENDALE CITY ATTORNEY

HOWARD, Scott H. City Attorney

INGLEWOOD CITY ATTORNEY

DICKERSON, Charles E. City Attorney

LOS ANGELES CITY ATTORNEY

JEFFRIES, Dan F. Assistant Supervising Attorney, Hill Street

REDONDO BEACH CITY ATTORNEY

GODDARD, Jerry City Attorney

TORRANCE CITY ATTORNEY

ACCIANI, Robert Chief Deputy City Attorney

CALIFORNIA CAMPAIGN FOR NEW DRUG POLICIES

ZIMMERMAN, Bill Executive Director

PROVIDER COALITIONS

African American Alcohol and Drug Council

BRANCH, Cheryl Chair

<u>California Association of Alcohol and</u> <u>Drug Program Executives</u>

SENELLA, Albert M. Chief Operating Officer, Tarzana Treatment Center

HIV Drug and Alcohol Task Force

CASANOVA, Mark Co-Chair

BURBANK CITY ATTORNEY

SCOTT, Juli C Chief Assistant City Attorney

HAWTHORNE CITY ATTORNEY

PREZIOSI, Tarquin Deputy City Attorney

LONG BEACH CITY PROSECUTOR

REEVES, Thomas City Prosecutor

PASADENA CITY PROSECUTOR

FELDMAN, Albert Deputy City Prosecutor

SANTA MONICA CITY ATTORNEY

HAVILAND, Betty Chief Deputy City Attorney, Criminal Division

UNIVERSITY OF CALIFORNIA, LOS ANGELES

RAWSON, Richard, Ph.D. Associate Director, Integrated Substance Abuse Programs

California Association of Addiction Recovery Resources

O'CONNELL, James CEO, Social Model Recovery Systems, Inc.

California Therapeutic Communities

STANLEY-SALAZAR, Elizabeth Vice President, Director of Operations Phoenix House

ATTACHMENT II

	July 2004										
Court/District	Location	Court #	Judicial Officer	Court Clerk	Courtroom Assistant	Court Telephone #	Court Fax #				
North	Lancaster	Dept. C	Comm. Cathrin DeVoe	Kim Seyler	Shannon Ward	661-974-7304	661-974-7534				
North Valley	San Fernando	Div. 130	Comm. Martin Gladstein	Laura Hildalgo Shelley Gremillion	Isabel Ramirez	818-898-2412	818-898-2599				
Northwest	Van Nuys	Div. 100	Comm. Thomas Grodin	Sharon Schroeder	Dawn Mallow	818-374-2639	818-997-3248				
East	West Covina	Div. 6	Comm. Mulville	Angela Andarza	Sylvia Martinez	626-813-3230	626-813-0217				
East	El Monte	Div. 2	Comm. Rodriguez	Cecilia Morales	Betty Estrada	626-575-4134	626-279-2271				
East	Pomona	Div. 5	Comm. Peters	Maria Baltierra	Elizabeth DelReal	909-620-3238	909-622-7902				
Northeast	Pasadena	Dept. G	Comm. Serio	Stephanie Jones	Rose Tillet-Jones	626-356-5665	626-397-9173				
Northeast	Pasadena	Dept. D	Hon. Terry Smerling	Sharon Rosemont		626-356-5647	626-397-9187				
Southeast	Downey	Div.2	Comm. Klein	Tracy Morgan	Debbie Medina	562-803-7012	562-803-4816				
Southeast	Bellflower	Div. 3	Hon. Armando Moreno	Corrina Ornelas		562-804-8029	562-866-1433				
Southeast	Whittier	Div. 1	Comm. Loren DiFrank	Miriam Ayala	C. Valenzuela	562-907-3140	562-693-6042				
Central	ССВ	Div. 42	Hon. Mary Strobel	Delsey Beltran Hope Patino	William Adamo	213-974-6037	213-617-0682				
	CCB	Div. 40	Hon. Amy D. Hogue	Denise Santiago Pat Perez-Villalobos	Cheri Grant Letty Menjivar	213-974-6031	213-217-4936				
	ELA	Div. 7	Hon. Henry Barela	Diane Lopez	Lotty monginal	323-780-2015	323-526-3745				
South Central	Compton	Div. 5	Hon. Ellen DeShazer	Lori Brown	K. Duncan	310-603-7137	310-763-0911				
South	Long Beach	Dept. 3	Hon. Jacob Adajian	Amy Uruburu	F. DeCastro	562-491-6240	562-436-1713				
Southwest	Inglewood	Div. 6	Hon. Deborah Christian	Vikki Johnson	Joy Alailima-Millon	310-419-5115	310-330-8677				
Southwest	Torrance	Div. 6	Hon. Michael Vicencia	Niche't Gaines	Susan Delgado	310-222-8841	310-783-5114				
West	Airport	Div. 145	Hon. Paula Mabrey	Brandon Green	Byron Davis	310-727-6068	310-727-0697				

PROPOSITION 36 MONITORING COURTS

COUNTY OF LOS ANGELES - DEPARTMENT OF HEALTH SERVICES ALCOHOL AND DRUG PROGRAM ADMINISTRATION PROGRAM DEVELOPMENT AND TECHNICAL DIVISION COMMUNITY ASSESSMENT SERVICES CENTERS (CASC) PROPOSITION 36 CASC - CONTACT LIST -7/13/04

ASSESSMENT LOCATIONS	SERVICE PLANNING AREA (SPA)	CASC DIRECTOR-CONTACT
Tarzana Treatment Center 44447 North 10 th Street West Lancaster, CA 93534	1	Terry Nico X4113 – Lynn Duncan x4129 Phone # (661) 726-2630 Fax (661) 952-1172
Tarzana Treatment Center 18646 Oxnard Street Tarzana, CA 91356	2	Monica Weil, Ph.D. CASC (818) 654-3853 Tammi DeMasters x3853 Phone # (818) 996-1051– X2062 Fax (818) 996-1753
Prototypes – San Gabriel Valley 11100 E. Valley Blvd. Suite 116 El Monte, CA 91731	3	Eva Ramirez Fogg – Georgina Yoshioka Phone # (626) 444-0705 Fax (626) 444-0710
Prototypes – Pomona 172 W. Willow St. Pomona, CA 91768		Eva Ramirez Fogg – Kathy Cogger Phone # (909) 623-4131 Fax (909) 623-3101
Prototypes – Pasadena 2555 Colorado Blvd., Suite 101 Pasadena, CA 91101		Eva Ramirez Fogg – Diego Gonzalez Phone # (626) 449-2433 Fax (626) 449-2665
Homeless Health Care 2330 Beverly Blvd. Los Angeles, CA 90057	4	Sandy Song – David Murillo Phone (213) 342-3114 Fax (213) 342-3124
Didi Hirsch CMHC 11133 Washington Blvd. Culver City, CA 90230	5	Bram Conley – Charles Bullitts or Yvonne Vargus Phone # (310) 895-2339 Fax (310) 895-2395
ICS – LA 5715 S. Broadway Ave. Los Angeles, CA 90037	6	Kathy Harvey – Jaysanna Collins Phone # (213) 895-7700 Fax (323) 948-0443
California Hispanic 9033 Washington Blvd. Pico Rivera, CA 90660	7	Malala Elston – Josie Grigsby Phone #(562) 942-9625 Fax (562) 942-9695
BHS – Gardena 15519 Crenshaw Blvd. Gardena, Ca 90249	8	Celia Aragon – Lisa Sandoval Phone # (310) 973-2272 Fax (310) 973-7813
BHS - Long Beach 1775 N. Chestnut Ave. Long Beach, CA 90813		Celia Aragon – Lisa Sandoval Phone # (562) 218-8387 Fax (562) 591-4494
DHS Liaison		Pauline Lopez Phone # (626) 299-4518 Fax (626) 458-6823

Proposition 36 Toll Free Help Line 1-888-742-7900 www/lapublichealth.org/adpa

SUMMARY OF TREATMENT, SUPERVISION, and CONTINUING CARE SERVICES MATRIX (Revised JULY 2, 2002)

LEVEL I		
ADMISSION	Probation Risk Level:	0-14
CRITERIA		* No prior violent felony or misdemeanor violent convictions
	Clinical ASI:	Low Range
		* No Special Needs
MIMIMUM	Participation in Treatment:	At least 120 days (18 weeks) Actual length of time depends
PROGRAM	L	upon completion of Treatment Plan goals and objectives.
REQUIREMENTS		Active participation in continuing care (aftercare) for 6 mo.
	Tx Drug Tests:	(18 wks @ 1/week)
	111 2109 10000	Random, observed
		All positive Drug Tests must be reported to the Court upon
		receipt of results
	Treatment:	Outpatient: 18 weeks @ 3 hrs/week = 54 hours
		(min. 2 sessions per wk.)
		Combination of individual, group, education sessions
	NA/AA meetings:	36 mtgs @ 2/wk
	Probation Supervision:	36 months
	ribbation Supervision.	(Optional early termination at court's discretion)
TREATMENT	(3) positive Tx drug tests	
	OR (3) missed Tx, sessions,	
LEVEL	OR (3) missed NA/AA meeting	s
ESCALATION		itive test or missed sessions/meetings
MODIFICATION	WITHIN A 30-DAY PERIOD	6
CRITERIA	Any positive tests, along with o	ther considerations, can trigger escalation to the next treatment
(Non-judicial)	level	
TREATMENT	IF probationer fails (3) Tx test	OR (3) sessions/meetings OR combination within a 30-day period
LEVEL		
	PROVIDER:	
MODIFICATION	- Contacts DPO w/in	48 hours of latest incident
PROCEDURES	- Conducts mandator	y individual session w/probationer w/in 72 hrs. of incident to
	develop Level II Ta	
		purt of immediate up – phasing to Level II
PROBATION		nitoring drug testing and Tx compliance
ROLE		ce and dirty Tx test reports
		terly/random PB drug test, increase frequency as necessary
	-	ourt all violations, and/or non-compliance, and/or changes in
	treatment level	
COURT	- Document non-compliance	
ROLE	- Monitor hearings as neede	
		ts of movement to higher phase
		n recommendation to retain in Level I treatment in lieu of
	automatic movement to Le	
	- Retain jurisdiction for 18	
		a recommendation for early termination/expungement
		e drug tests or treatment failures occur w/in (2) weeks of program
	completion	anta
PROVIDER	- Provide Tx & admin. Tx t	
ROLE		ubmit all mandatory reports to Probation/Court
	- Collaborate w/DPO re. Tx	a supervisory needs

LEVEL I

LEVEL II

ADMISSION	Probation Risk Level:	15-29				
CRITERIA		* No prior violent felony convictions				
	Clinical ASI:	Mid Range				
MINIMUM PROGRAM REQUIREMENTS	Participation in Treatment:	At least 224 days (32 weeks) <u>Actual length of time depends</u> <u>upon completion of Treatment Plan goals and objectives.</u> Active participation in continuing care (aftercare) for 6 mo.				
	Tx Drug Test:	(32 @ 1/week = 32)Random, observedAll positive Drug Tests must be reported to the Court upon receipt of results				
	Treatment:	<u>Intensive Outpatient:</u> 32 weeks @ 6 hours/week = 192 hours (Min. 3 sessions per wk.) <u>Intensive Day Care:</u> 24 weeks @ 3 hrs/3 days per wk. = 216 hrs. Combination of individual, group, education sessions				
	NA/AA meetings:	128 meetings (32 wks @ 4/wk)				
	Probation Supervision	36 months (Optional Early termination of Probation at court's discretion)				
VIOLATION	(1) positive Probation drug test,					
CRITERIA	OR (3) or more positive Tx drug test, OR (3) or more missed Tx sessions or (3) missed NA/AA meetings OR Combination of (3) positive test or missed sessions/meetings WITHIN A 30-DAY PERIOD					
		Iful violations of program requirements				
	PROVIDER: - Submits violation/non-	-compliance report w/DPO w/in 48 hours of latest incident				
	DPO:					
		request for violation hearing w/in 72 hrs.				
	COURT - Review/rule on Probat	tion violation recommendation				
PROBATION		onitoring drug testing and Tx compliance				
ROLE	- Respond to non-complian					
	- Random drug test during					
		rterly/random PB drug test, increase frequency as necessary ourt all violations and/or non-compliance				
COURT	- Document non-complianc					
ROLE		s needed or requested by DPO				
		n recommendation for violation or determine Tx program				
	modifications	months				
	 Retain jurisdiction for 24 Review/approve probation 	n recommendation for early termination/expungement				
		re drug test or treatment failures occur w/in (2) weeks or program				
	completion	2 · · · · · · · · · · · · · · · · · · ·				
PROVIDER	- Provide Tx & administer					
ROLE		submit all mandatory reports to Probation/Court				
	- Collaborate w/DPO re. Ta	x & Supervisory needs				

LEVEL III

ADMISSION	Probation Risk Level:	30 +				
CRITERIA						
	Clinical ASI:	High Range				
MINIMUM PROGRAM REQUIREMNTES	Participation in Treatment:	At least 280 days (40 weeks) <u>Actual length of time depends</u> <u>upon completion of Treatment Plan goals and objectives.</u> Active participation in continuing care (aftercare) for 6 mo.				
	Tx Drug Test:	(8 weeks @ 2/weeks = 16) & (32 weeks @ 1/week = 32) Total tests 48 Random, Observed All positive Drug Tests must be reported to the Court upon receipt of results				
	Treatment:	<u>Intensive Outpatient:</u> 40 weeks @ 9 hours/week = 360 (min 5 sessions per wk) <u>Intensive Day Care:</u> 24 week @ 3 hrs/3 days per week = 216 hrs. <u>Residential:</u> no less than 30 or more than 180 days Combination of individual, group, education sessions				
	NA/AA meetings:	<u>Outpatient:</u> 200 meetings (40 wks @ 5/wks) <u>Day Care:</u> 120 meetings (24 weeks @ 5/wks) <u>Residential:</u> 104 meetings (26 weeks @ 4 wks)				
	Probation Supervision:	36 months (Optional Early termination at court's discretion)				
VIOLATION	(1) Positive Probation drug test,					
CRITERIA	OR (3) or more positive Tx drug test, OR (3) or more missed Tx sessions OR (3) missed sessions/meetings					
		test or missed sessions/meetings				
	Any arrest, absconding, or willfu	ul violations of program requirements				
VIOLATION PROCEDURES	PROVIDER: - Submits violation/non-	compliance report with DPO w/in 48 hours of latest incident				
	DPO: - Files court report and r	equest for violation hearing w/in 72 hrs.				
	COURT: - Review/rule on Probati	on violation recommendation				
PROBATION		itoring drug testing and Tx compliance				
ROLE	- Respond to non-compliance					
	 Random drug test during pre Administer minimum quarter 	ogram erly/random PB drug tests, increase frequency as necessary				
		irt all violations and/or non-compliance				
COURT	- Document non-compliance					
ROLE	 Conduct status hearing as ne Review/approve probation t 	eeded or requested by DPO recommendation for violation or determine Tx program				
	modifications	commendation for violation of determine 1x program				
	- Retain jurisdiction for 24 m					
		recommendation for early termination/expungement drug test or treatment failures occur within (2) weeks of program				
	- Conduct hearing it positive completion	and test of treatment families occur within (2) weeks of program				
PROVIDER	- Provide Tx & administer Tx					
ROLE	 Monitor compliance and sul Collaborate w/DPO re. Tx & 	bmit all mandatory reports to Probation/courts				
		z Bupervisory needs				

CONTINUING CARE

Continuing care or aftercare, is the last stage of treatment, when the client no longer requires the intensive services offered during primary treatment. Continuing care can occur in a variety of settings, such as periodic outpatient meetings, relapse/recovery groups, self-help groups and halfway houses. Services may include relapse prevention, alumni activities and mentorship programs. Continuing care services shall be supervised follow-up.

In concurrence with the recommendation of the treatment provider, the Court may order participation in continuing care upon the successful completion of primary treatment services. Movement of the client into the continuing care stage shall only be made with the approval of the Court.

Continuing care services for Proposition 36 clients should include the following:

- Documented continuation of ancillary services in a continuing care plan that includes monthly progress reports to the Court (copy to Probation) for six months;
- Mandatory attendance at no less than three (3) 12-step/self-help meetings or support groups per week;
- Voluntary attendance at treatment provider alumni group meetings; and
- One face-to-face group contact per month with treatment provider to verify client participation.

If a Proposition 36 participant is in danger of relapse, the treatment provider shall make a recommendation to the Court to allow the participant to return to primary treatment services.

Upon successful completion of primary treatment and continuing care, the Court in concurrence with the treatment provider's recommendation, may order the treatment phase of Proposition 36 completed.

Provider Name	Modality	Address	City	Zip	Phone	Fax	SPA
Aegis Medical Services, Inc.	ONTMS	1825 Thelborn Street	West Covina	91791	(626) 915-3844	(626) 915-3845	3
Aegis Medical Services, Inc.	ONTMS	1322 North Avalon Boulevard	Wilmington	90744	(310) 513-1300	(310) 513-1311	8
Aegis Medical Services, Inc.	ONTMS	14240 East Imperial Highway	La Mirada	90231	(562) 946-1587	(562) 946-5740	5
Aegis Medical Services, Inc.	ONTPDX	1825 Thelborn Street	West Covina	91791	(626) 915-3844	(626) 915-3845	3
Aegis Medical Services, Inc.	ONTPDX	14240 East Imperial Highway	La Mirada	90231	(562) 946-1587	(562) 946-5740	5
Aegis Medical Services, Inc.	ONTPDX	1322 North Avalon Boulevard	Wilmington	90744	(310) 513-1300	(310) 513-1311	8
Alcoholism Center for Women, Inc.	RS	1135 South Alvarado Street	Los Angeles	90006	(213) 381-8500	(213) 381-8529	4
Alcoholism Council of Antelope Valley/NCA	OC	44815 Fig Avenue, Suite 101	Lancaster	93534	(661) 948-5046	(661) 948-5049	1
Alcoholism Council of Antelope Valley/NCA	OC	38345 30th Street East, Suite B-2	Palmdale	93550	(661) 274-1062	(661) 274-1065	1
Alta Med	ONTMS	1701 Zonal Avenue	Los Angeles	90033	(323) 223-6146	(323) 223-6399	4
Alta Med	ONTPDT>	(1701 Zonal Avenue	Los Angeles	90033	(323) 223-6146	(323) 223-6399	4
American Asian Pacific Ministries, Inc.	DCH	4022 North Rosemead Boulevard	Rosemead	91770	(626) 287-3475	(626) 287-3485	3
American Asian Pacific Ministries, Inc.	OC	4022 North Rosemead Boulevard	Rosemead	91770	(626) 287-3475	(626) 287-3475	3
American Indian Changing Spirits	RS	2120 Williams Street, Building 1	Long Beach	90810	(562) 388-8118	(562) 388-8117	8
Antelope Valley Rehabilitation Ctr./High Desert Recovery Srvs.	OC	44900 North 60th Street West	Lancaster	93536	(661) 945-8458	(661) 945-8471	1
Asian American Drug Abuse Program, Inc.	DCH	3838 Martin Luther King Boulevard	Los Angeles	90008	(323) 294-4932	(323) 294-2533	6
Asian American Drug Abuse Program, Inc.	OC	3838 Martin Luther King Boulevard	Los Angeles	90008	(323) 294-4932	(323) 294-2533	6
Asian American Drug Abuse Program, Inc.	RS	5318 South Crenshaw Boulevard	Los Angeles	90043	(323) 293-6284	(323) 295-4075	6
Atlantic Recovery Services	OC	944 Pacific Avenue	Long Beach	90813	(562) 436-3533	(562) 436-0982	8
Atlantic Recovery Services	OC	1100 West Manchester Boulevard	Los Angeles	90044	(323) 789-3365	(323) 789-4741	6
Atlantic Recovery Services	OC	9722 San Antonio Street	South Gate	90280	(323) 564-6925	(323) 563-7497	7
Avalon Carver Community Center	OC	4920 South Avalon Boulevard	Los Angeles	90011	(323) 232-4391	(323) 232-0481	6
Beacon House Association of San Pedro (The)	RS	1003 South Beacon Street	San Pedro	90731	(310) 514-4940	(310) 831-0070	8
Beacon House Association of San Pedro (The)	RS	1012 South Palos Verdes Street	San Pedro	90731	(310) 514-4940	(310) 831-0070	8
Beacon House Association of San Pedro (The)	RS	124 West Eleventh Street	San Pedro	90731	(310) 514-4940	(310) 831-0070	8
Beacon House Association of San Pedro (The)	RS	132 West 10th Street	San Pedro	90731	(310) 514-4940	(310) 831-0070	8
Behavioral Health Services, Inc.	DCH	6838 Sunset Boulevard	Hollywood	90028	(323) 461-3161	(323) 461-5633	4
Behavioral Health Services, Inc.	DCH	3421 East Olympic Boulevard	Los Angeles	90023	(323) 262-1786	(323) 262-2659	7
Behavioral Health Services, Inc.	DCH	4065 Whittier Boulevard, Suites 202 - 203	Los Angeles	90022	(323) 269-4890	(323) 269-1852	7
Behavioral Health Services, Inc.	DCH	1318 North Avalon Boulevard, Suite A	Wilmington	90744	(310) 549-2710	(310) 549-2715	8
Behavioral Health Services, Inc.	DCH	279 West Beach Avenue	Inglewood	90302	(310) 673-5750	(310) 673-1236	8
Behavioral Health Services, Inc.	DCH	15519 South Crenshaw Boulevard, Suite A	Gardena	90249	(310) 679-9031	(310) 679-9034	8
Behavioral Health Services, Inc.	OC	6838 Sunset Boulevard	Hollywood	90028	(323) 461-3161	(323) 461-5633	4
Behavioral Health Services, Inc.	OC	3421 East Olympic Boulevard	Los Angeles	90023	(323) 262-1786	(323) 262-2659	7
Behavioral Health Services, Inc.	OC	4065 Whittier Boulevard, Suites 202 - 203	Los Angeles	90022	(323) 269-4890	(323) 269-1852	7
Behavioral Health Services, Inc.	OC	1318 North Avalon Boulevard, Suite A	Wilmington	90744	(310) 549-2710	(310) 549-2715	8
Behavioral Health Services, Inc.	OC	279 West Beach Avenue	Inglewood			(310) 673-1236	8
Behavioral Health Services, Inc.	OC	15519 South Crenshaw Boulevard, Suite A	Gardena		(310) 679-9031	· · ·	8
Behavioral Health Services, Inc.	OC	2180 West Valley Boulevard	Pomona		(909) 865-2336		3
Behavioral Health Services, Inc.	ONTMS	15519 South Crenshaw Boulevard, Suite A	Gardena		· · ·	(310) 679-9034	8

Provider Name	Modality	Address	City	Zip	Phone	Fax	SPA
Behavioral Health Services, Inc.	ONTPDT	X 15519 South Crenshaw Boulevard, Suite A	Gardena	90249	(310) 679-9688	(310) 679-9034	8
Behavioral Health Services, Inc.	RDTX	2180 West Valley Boulevard	Pomona	91768	(909) 865-2336	(909) 865-1831	3
Behavioral Health Services, Inc.	RDTX	1775 North Chestnut Avenue	Long Beach	90813	(562) 599-8444	(562) 591-6134	8
Behavioral Health Services, Inc.	RS	2180 West Valley Boulevard	Pomona	91768	(909) 865-2336	(909) 865-1831	3
Behavioral Health Services, Inc.	RS	12917 Cerise Avenue	Hawthorne	90250	(310) 675-4431	(310) 675-4434	8
Behavioral Health Services, Inc.	RS	2501 West El Segundo Boulevard	Hawthorne	90250	(323) 754-2816	(323) 754-2828	8
Behavioral Health Services, Inc.	RS	1775 North Chestnut Avenue	Long Beach	90813	(562) 599-8444	(562) 591-6134	8
California Drug Consultants, Inc.	DCH	659 East Walnut Street	Pasadena	91101	(626) 844-0410	(626) 844-3135	3
California Drug Consultants, Inc.	OC	659 East Walnut Street	Pasadena	91101	(626) 844-0410	(626) 844-3135	3
California Graduate Institute Substance Abuse Program	OC	1145 Gayley Avenue, 3rd Floor	Los Angeles	90024	(310) 208-4240	(310) 208-0684	5
California Hispanic Commission on Alcohol and Drug Abuse, Inc.	OC	13020 Francisquito Avenue	Baldwin Park	91706	(626) 813-0288	(626) 813-0928	3
California Hispanic Commission on Alcohol and Drug Abuse, Inc.	OC	5801 East Beverly Boulevard	Los Angeles	90022	(323) 722-4529	(323) 722-4450	7
California Hispanic Commission on Alcohol and Drug Abuse, Inc.	RS	2436 Wabash Avenue	Los Angeles	90033	(213) 780-8756	(323) 780-0151	4
California Hispanic Commission on Alcohol and Drug Abuse, Inc.	RS	327 North Saint Louis Street	Los Angeles	90033	(323) 261-7810	(323) 261-8555	4
California Hispanic Commission on Alcohol and Drug Abuse, Inc.	RS	530 North Avenue 54	Los Angeles	90042	(323) 254-2433	(323) 256-9258	4
Cambodian Association of America	OC	2501 Atlantic Avenue	Long Beach	90806	(562) 988-1863	(562) 988-1475	8
Canon Human Services, Inc.	OC	9705 South Holmes Avenue	Los Angeles	90002	(323) 249-9097	(323) 249-9121	6
Canon Human Services, Inc.	RS	9705 South Holmes Avenue	Los Angeles	90002	(323) 249-9097	(323) 240-9121	6
Casa de las Amigas	OC	160 North El Molino Avenue	Pasadena	91101	(626) 792-2770	(626) 792-5826	3
Casa de las Amigas	RS	160 North El Molino Avenue	Pasadena	91101	(626) 792-2770	(626) 792-5826	3
Chabad of California, Inc.	RS	5675 West Olympic Boulevard	Los Angeles	90036	(323) 965-1365	(323) 965-0444	4
Charles R. Drew University of Medicine and Science	OC	9307 South Central Avenue	Los Angeles	90002	(323) 564-6982	(323) 564-5970	6
Children's Institute International	OC	711 South New Hampshire Avenue	Los Angeles	90005	(213) 385-5100	(213) 383-1820	4
City of Compton	OC	404 North Alameda Street	Compton	90221	(310) 605-5693	(310) 639-5260	6
City of Long Beach, A Municipal Corporation	OC	6335 Myrtle Avenue	Long Beach	90805	(562) 570-4500	(562) 570-4529	8
City of Long Beach, A Municipal Corporation	OC	2525 Grand Avenue, Suite 210	Long Beach	90815	(562) 570-4100	(562) 570-4049	8
CLARE Foundation, Inc.	OC	844 Pico Boulevard	Santa Monica	90404	(310) 314-6208	(310) 396-6974	5
CLARE Foundation, Inc.	RS	901 - 907 Pico Boulevard	Santa Monica	90404	(310) 314-6215	(310) 396-6974	5
CLARE Foundation, Inc.	RS	1865 - 1871 9th Street	Santa Monica	90404	(310) 314-6238	(310) 396-6774	5
CLARE Foundation, Inc.	RS	1023 Pico Boulevard	Santa Monica	90404	(310) 450-4164	(310) 450-2024	5
Clinica Monsenor Oscar A. Romero	OC	2032 Marengo Street	Los Angeles	90033	(323) 780-6336	(323) 266-2549	4
Cri-Help, Inc.	OC	2010 Lincoln Park Avenue	Los Angeles	90031	(323) 222-1440	(323) 222-1317	4
Cri-Help, Inc.	OC	8330 Lakershim Boulevard	North Hollywood	91605	(818) 255-7030	(818) 985-9427	2
Cri-Help, Inc.	RS	11027 Burbank Boulevard	North Hollywood	91601	(818) 985-8323	(818) 985-4297	2
Cri-Help, Inc.	RS	2010 Lincoln Park Avenue	Los Angeles	90031	(323) 222-1440	(323) 222-1317	4
Dare U to Care Outreach Ministry	RS	316 West 120th Street	Los Angeles	90061	(323) 756-3208	(323) 418-8480	6
Didi Hirsch Psychiatric Service	OC	1600 Main Street, Suite B	Venice	90291	(310) 306-2944	(310) 578-5230	5
Didi Hirsch Psychiatric Service	OC	672 South Lafayette Park Place, Suite 6	Los Angeles			(213) 380-8923	4
Didi Hirsch Psychiatric Service	RS	11643 Glenoaks Boulevard	Pacoima	91331	(818) 897-2609	(818) 890-7159	2
Do It Now Foundation	OC	7060 Hollywood Boulevard, Suite 201	Hollywood			(323) 465-3899	4

Provider Name	Modality	Address	City		Phone	Fax	SPA
Driver Safety Schools, Inc.	OC	6316 Van Nuys Boulevard	Van Nuys	91401	(818) 787-7878	(818) 787-4076	2
Driver Safety Schools, Inc.	OC	4240 Overland Avenue	Culver City	90230	(310) 837-1818	(310) 837-4473	5
Eaton Canyon Foundation	RS	3323 East Fairpoint Street	Pasadena	91107	(626) 798-0150	(626) 798-8685	3
El Proyecto del Barrio	DCH	9140 Van Nuys Boulevard, Suite 211	Panorama City	91402	(818) 895-2206	(818) 895-0824	2
El Proyecto del Barrio	DCH	20800 Sherman Way	Winnetka	91306	(818) 710-5225	(818) 710-5220	2
El Proyecto del Barrio	OC	20800 Sherman Way	Winnetka	91306	(818) 710-5225	(818) 710-5220	2
El Proyecto del Barrio	OC	9140 Van Nuys Boulevard, Suite 211	Panorama City	91402	(818) 895-2206	(818) 894-0824	2
Epidaurus	RS	3745 South Grand Avenue	Los Angeles	90007	(213) 743-9075	(213) 743-9079	6
Family Counseling Services of West San Gabriel Valley	OC	10642 Lower Azusa Road	El Monte	91731	(626) 350-4400	(626) 350-4499	3
Family Services of Long Beach	OC	16704 Clark Avenue	Bellflower	90706	(562) 867-1737	(562) 867-6717	7
Family Services of Long Beach	OC	1043 Pine Avenue	Long Beach	90813	(562) 436-3358	(562) 436-9893	8
FOUND, Inc.	OC	1730 South Vermont Avenue	Los Angeles	90006	(323) 730-9497	(323) 730-9499	4
Fred Brown Recovery Services	RS	270 and 278 West 14th Street	San Pedro	90731	(310) 519-8723	(310) 519-9428	8
Grandview Foundation, Inc.	RS	225 Grandview Street	Pasadena	91103	(626) 797-1124	(626) 398-5984	3
His Sheltering Arms, Inc.	RS	11101 South Main Street	Los Angeles	90061	(323) 755-6646	(323) 755-0275	6
House of Hope Foundation, Inc.	OC	205 West 9th Street	San Pedro	90731	(310) 521-9209	(310) 521-9241	8
House of Hope Foundation, Inc.	RS	235 West 9th Street	San Pedro	90731	(310) 831-9411	(310) 521-9241	8
Independence Community Treatment Clinic	OC	19231 Victory Blvd., #554	Reseda	91335	(818) 776-1755	(818) 776-1657	2
Jewish Family Service of Los Angeles	OC	8846 West Pico Boulevard	Los Angeles	90035	(310) 247-1180	(310) 858-8582	5
Joint Efforts	OC	505 South Pacific Avenue, Suite 205	San Pedro	90731	(310) 831-2358	(310) 831-2356	8
La Clinica Del Pueblo, Inc.	OC	1547 North Avalon Boulevard	Wilmington	90744	(310) 830-0100	(310) 830-0187	8
Laws Support Center	OC	2707 West 54th Street	Los Angeles	90043	(323) 294-5204	(323) 294-4758	6
Little House	RS	9718 Harvard Street	Bellflower	90706	(562) 925-2777	(562) 925-6888	7
Live Again Recovery Home, Inc.	RS	38215 North San Francisquito Canyon Road	Saugus	91390	(661) 270-0020	(661) 270-1341	2
Los Angeles Centers for Alcohol and Drug Abuse	OC	333 South Central Avenue	Los Angeles	90013	(213) 626-6411	(213) 626-8115	4
Los Angeles Centers for Alcohol and Drug Abuse	OC	11015 Bloomfield Avenue	Santa Fe Springs	90670	(562) 906-2676	(562) 906-2681	7
Los Angeles Centers for Alcohol and Drug Abuse	RS	10425 Painter Avenue	Santa Fe Springs	90670	(562) 906-2685	(562) 944-6713	7
Mary-Lind Foundation	RS	360 South Westlake Avenue	Los Angeles	90057	(213) 483-9207	(213) 207-2733	4
Mary-Lind Foundation	RS	4445 Burns Avenue	Los Angeles	90057	(323) 664-8940	(323) 664-1786	4
Matrix Institute on Addictions	OC	12304 Santa Monica Boulevard, Suite 200	West Los Angeles	90025	(310) 207-4322	(310) 207-6511	5
Matrix Institute on Addictions	OC	19100 Ventura Boulevard, Suite 5	Tarzana	91356	(818) 654-2577	(818) 654-2580	2
Matrix Institute on Addictions	ONTMS	5220 West Washington Boulevard, Suite 101	Los Angeles	90016	(323) 933-9186	(323) 933-7146	6
Matrix Institute on Addictions	ONTPDT	X 5220 West Washington Boulevard, Suite 101	Los Angeles	90016	(323) 933-9186	(323) 933-7146	6
MELA Counseling Services Center, Inc.	OC	5240 East Beverly Boulevard	Los Angeles	90022	(323) 728-0100	(323) 728-9218	7
Mid Valley Recovery Services, Inc.	RS	3430 Cogswell Road	El Monte	91732	(626) 453-3400	(626) 453-3410	3
Mid Valley Recovery Services, Inc.	RS	453 South Indiana Street	Los Angeles	90063	(323) 266-7725	(323) 266-4402	7
MJB Transitional Recovery, Inc.	OC	11152 South Main Street	Los Angeles	90061	(213) 777-2491	(213) 777-0426	6
Mini Twelve Step House, Inc.	OC	200 North Long Beach Boulevard	Compton	90220	(310) 608-1505	(323) 295-6642	6
Mini Twelve Step House, Inc.	RS	303 East 52nd Street	Los Ángeles			(323) 295-6642	6
Mini Twelve Step House, Inc.	RS	1145 West 37th Place	Los Angeles	90007	(323) 731-3045	(323) 295-6642	6
			-		-	-	

Provider Name	Modality	Address	City	Zip	Phone	Fax	SPA
NCADD - East San Gabriel and Pomona Valleys	OC	401 South Main Street, Suite 110	Pomona	91766	(909) 629-4084	(909) 629-4086	3
NCADD - East San Gabriel and Pomona Valleys	OC	4626 North Grand Avenue	Covina	91724	(626) 331-5316	(626) 332-2219	3
NCADD - Long Beach Area	DCH	3750 Long Beach Boulevard	Long Beach	90807	(562) 426-8262	(562) 426-5283	8
NCADD - Long Beach Area	DCH	830 Atlantic Avenue	Long Beach	90813	(562) 624-9757	(562) 624-8857	8
NCADD - Long Beach Area	OC	3750 Long Beach Boulevard	Long Beach	90807	(562) 426-8262	(562) 426-5283	8
NCADD - Long Beach Area	OC	830 Atlantic Avenue	Long Beach	90813	(562) 624-9724	(562) 624-8857	8
NCADD - Long Beach Area	RS	836 Atlantic Avenue	Long Beach	90813	(562) 432-6807	(562) 435-9253	8
NCADD - Long Beach Area	RS	3750 Long Beach Boulevard	Long Beach	90807	(562) 426-8262	(562) 426-5283	8
NCADD - San Fernando Valley, Inc.	OC	6640 Van Nuys Boulevard, Suite C	Van Nuys	91405	(818) 997-0414	(818) 997-0851	2
NCADD - San Fernando Valley, Inc.	OC	20655 Soledad Canyon Road, #16	Canyon Country	91351	(661) 299-2888	(661) 299-2887	2
NCADD - South Bay	OC	1334 Post Avenue	Torrance	90501	(310) 328-1460	(310) 328-1964	8
NCADD - South Bay	RS	351 East 6th Street	Long Beach	90802	(562) 435-7350	(562) 432-4532	8
Ness Counseling Center, Inc. (The)	OC	8512 Whitworth Drive	Los Angeles	90035	(310) 360-8512	(310) 360-2510	5
New Directions, Inc.	RS	11301 Wilshire Boulevard, VA Bldg. 257	Los Angeles	90073	(310) 914-4045	(310) 914-5495	5
New Hope Health Service, Inc.	DCH	13325 Hawthorne Boulevard	Hawthorne	90250	(310)676-8030	(310) 676-8113	8
New Hope Health Service, Inc.	OC	13325 Hawthorne Boulevard	Hawthorne	90250	(310)676-8030	(310) 676-8113	8
New Way Foundation, Inc.	RS	207 North Victory Boulevard	Burbank	91502	(818) 842-2700	(818) 842-9416	2
Options - A Child Care and Human Services Agency	OC	560 South San Jose Avenue	Covina	91723	(626) 967-5103	(626) 351-5501	3
Pajo Corporation, The	ONTMS	2080 Century Park East, Suite 1802	Century City	90067	(310) 553-9500	(310) 553-7247	5
Pajo Corporation, The	ONTPDT	X 2080 Century Park East, Suite 1802	Century City	90067	(310) 553-9500	(310) 553-7247	5
Palm House, Inc.	RS	2515 East Jefferson Street	Carson	90810	(310) 830-7803	(310) 830-6606	8
Palms Residential Care Facility (The)	RS	801 West 70th Street	Los Angeles	90044	(323) 759-0340	(323) 759-0466	6
Pasadena Council of Alcoholism and Drug Dependency	OC	1245 East Walnut Street, #117	Pasadena	91106	(626) 795-9127	(626) 795-0979	3
Pasadena Recovery Center	OC	1811 North Raymond Avenue	Pasadena	91103	(626) 345-9992	(626) 345-9995	3
Pasadena Recovery Center	RS	1811 North Raymond Avenue	Pasadena	91103	(626) 345-9992	(626) 345-9995	3
People Coordinated Services of Southern California	OC	3021 South Vermont Avenue	Los Angeles	90007	(323) 732-9124	(323) 735-7059	6
People Coordinated Services of Southern California	RS	1319 South Manhattan Place	Los Angeles	90019	(323) 734-1143	(323) 735-7059	4
People Coordinated Services of Southern California	RS	4771 South Main Street	Los Angeles	90037	(323) 233-3342	(323) 735-7059	6
People in Progress, Inc.	RS	8140 Sunland Boulevard	Sun Valley	91352	(818) 768-7494	(818) 768-0687	2
Phoenix Houses of Los Angeles, Inc.	OC	503 Ocean Front Walk	Venice	90291	(310) 392-3070	(310) 392-9068	5
Phoenix Houses of Los Angeles, Inc.	RS	503 Ocean Front Walk	Venice	90291	(310) 392-3070	(310) 392-9068	5
Phoenix Houses of Los Angeles, Inc.	RS	11015 Bloomfield Avenue	Santa Fe Springs	90670	(562) 941-8042	(562) 941-6592	7
Plaza Community Center	OC	4127 Cesar Chavez	Los Angeles	90063	(323) 269-0925	(323) 269-6248	7
Pomona Alcohol and Drug Recovery Center, Inc.	OC	636 South Garey Avenue	Pomona	91766	(909) 622-2273	(909) 622-6334	3
Pomona Community Crisis Center, Inc.	OC	221 North Palomares Street	Pomona	91767	(909) 623-1588	(909) 629-2470	3
Pride Health Services, Inc.	DCH	8904 South Vermont Avenue	Los Angeles	90044	(323) 753-5950	(323) 753-6020	6
Pride Health Services, Inc.	DCH	8619 South Crenshaw Boulevard	Inglewood	90305	(310) 677-9019	(310) 677-9401	8
Pride Health Services, Inc.	OC	8904 South Vermont Avenue	Los Angeles	90044	(323) 753-5950	(323) 753-6020	6
Pride Health Services, Inc.	OC	8619 South Crenshaw Boulevard	Inglewood	90305	(310) 677-9019	(310) 677-9401	8
Principles, Inc.	OC	2623 Foothill Avenue	Pasadena		· · ·	(626) 577-4250	3
					. ,	. ,	

Provider Name	Modality	Address	City	Zip	Phone	Fax	SPA
Principles, Inc.	RS	1680 North Fair Oaks Avenue	Pasadena	91109	(626) 798-0884	(626) 798-6970	3
Prototypes	DCH	831 East Arrow Highway	Pomona	91767	(909) 398-4383	(909) 398-0125	3
Prototypes	OC	831 East Arrow Highway	Pomona	91767	(909) 398-4383	(909) 398-0125	3
Prototypes	RS	845 East Arrow Highway	Pomona	91767	(909) 624-1233	(909) 621-5999	3
Prototypes S.T.A.R. House/Domestic Violence Program	RS	P.O. Box 931595	Los Angeles	90093	(323) 461-4118	(909) 621-5999	4
RAP Community Recovery Services	OC	2055 North Garey Avenue, #2	Pomona	91767	(909) 596-5335	(909) 593-4865	3
Salvation Army	RS	809 East 5th Street	Los Angeles	90013	(213) 626-4786	(213) 626-0717	4
Salvation Army	RS	721 East 5th Street	Los Angeles	90013	(213) 622-5253	(213) 626-0717	4
Salvation Army	RS	5600 Rickenbacker	Bell	90201	(323) 263-1206	(323) 263-8543	7
Santa Anita Family Services	OC	605 South Myrtle Avenue	Monrovia	91016	(626) 359-9358	(626) 358-7647	3
Santa Anita Family Services	OC	716 North Citrus Avenue	Covina	91723	(626) 966-1755	(626) 859-0999	3
Shields for Families Project, Inc. (The)	DCH	1500 Kay Street, Suite 1746	Compton	90221	(310) 898-2450	(310) 898-2452	6
Shields for Families Project, Inc. (The)	DCH	12021 South Wilmington, Lot C	Los Ángeles	90059	(310) 668-8260	(310) 668-8309	6
Shields for Families Project, Inc. (The)	OC	12714 South Avalon, Suite 100	Los Angeles	90061	(323) 777-0130	(323) 777-1659	6
Social Model Recovery Systems	OC	510 South Second Avenue	Covina	91723	(626) 974-8122	(626) 974-8198	3
Social Model Recovery Systems	RS	23701 East Fork Road	Azusa	91702	(626) 910-1202	(626) 910-1380	3
South Bay Human Services Coalition	OC	2370 West Carson Street, #136	Torrance	90501	(310) 328-0780	(310) 328-0175	8
Southern California Alcohol and Drug Programs, Inc.	DCH	8022 Somerset Avenue	Paramount	90723	(562) 272-4004	(562) 272-4309	6
Southern California Alcohol and Drug Programs, Inc.	OC	11500 Paramount Boulevard	Downey	90241	(562) 923-4545	(562) 622-8075	7
Southern California Alcohol and Drug Programs, Inc.	OC	11455 Paramount Boulevard	Downey			(562) 622-8075	
Southern California Alcohol and Drug Programs, Inc.	RS	757 - 759 Loma Vista Drive	Long Beach	90813	(562) 435-4771	(562) 435-9290	8
Southern California Alcohol and Drug Programs, Inc.	RS	10511 Mills Avenue	Whittier	90604	(562) 944-7953	(562) 946-4413	7
Southern California Alcohol and Drug Programs, Inc.	RS	12322 Clearglen Avenue	Whittier	90604	(562) 947-3835	(562) 947-9895	7
Southern California Alcohol and Drug Programs, Inc.	RS	1755 Freeman Avenue	Long Beach	90804	(562) 986-5525	(562) 494-4268	8
Southern California Alcohol and Drug Programs, Inc.	RS	11401 Bloomfield Avenue, Suite 209 & 211	Norwalk	90650	(562) 864-7724	(562) 868-5374	7
Special Services for Groups	OC	532 South Vermont Avenue	Los Angeles	90020	(213) 738-3361	(213) 389-4512	4
Special Services for Groups	OC	5715 Broadway Street	Los Angeles	90037	(213) 621-2800	(213) 621-4119	6
SPIRITT Family Services, Inc.	OC	11046 East Valley Mall	El Monte	91731	(626) 442-4788	(626) 448-3425	3
SPIRITT Family Services, Inc.	OC	13135 Barton Road	Whittier	90670	(562) 903-7000	(562) 903-7707	7
SPIRITT Family Services, Inc.	OC	147 South 6th Avenue	La Puente	91746	(626) 968-0041	(626) 968-0091	3
SPIRITT Family Services, Inc.	OC	1393 Grand Avenue, Suite A	Glendora	91740	(626) 852-2314	(626) 857-1043	3
Stepping Stones Home	RS	17727 Cypress Street	Covina	91722	(626) 967-2677	(626) 858-4923	3
Stepping Stones Home	RS	823 Cypress Street	Covina	91723	(626) 967-2677	(626) 858-4923	3
Substance Abuse Foundation of Long Beach, Inc.	OC	3125 East 7th Street	Long Beach	90804	(562) 987-5722	(562) 987-4586	8
Substance Abuse Foundation of Long Beach, Inc.	OC	3131-3139 East 7th Street	Long Beach	90804	(562) 987-5722	(562) 987-4586	8
Substance Abuse Foundation of Long Beach, Inc.	RS	3125 East 7th Street	Long Beach	90804	(562) 987-5722	(562) 987-4586	8
Substance Abuse Foundation of Long Beach, Inc.	RS	727-729 Obispo Avenue	Long Beach	90804	(562) 987-5722	(562) 987-4586	8
Sunrise Community Counseling Center	OC	537 South Alvarado Street, 2nd Floor	Los Angeles	90057	(213) 207-2770	(213) 207-2773	4
Tarzana Treatment Center	DCH	44447 North 10th Street West	Lancaster	93534	(661) 726-2630	(661) 726-2635	1
Tarzana Treatment Center	DCH	18646 Oxnard Street	Tarzana	91356	(818) 996-1051	(818) 654-3827	2

Modality	Address	City	Zip	Phone	Fax	SPA
DCH	2101 Magnolia Avenue	Long Beach	90806	(562) 218-1868	(562) 591-0346	8
OC	18646 Oxnard Street	Tarzana	91356	(818) 996-1051	(818) 345-3827	2
OC	18549 Roscoe Boulevard	Northridge	91234	(818) 654-3950	(818) 709-6435	2
OC	7101 Baird Avenue	Reseda	91335	(818) 342-5897	(818) 345-6256	2
OC	44447 North 10th Street West	Lancaster	93534	(661) 726-2630	(661) 726-2635	1
OC	2101 Magnolia Avenue	Long Beach	90806	(562)218-1868	(562) 591-0346	8
RDTX	18646 Oxnard Street	Tarzana	91356	(818) 996-1051	(818) 654-3827	2
RS	44447 North 10th Street West	Lancaster	93534	(661) 726-2630	(661) 726-2635	1
RS	18646 Oxnard Street	Tarzana	91356	(818) 996-1051	(818) 654-3827	2
RS	2101 Magnolia Avenue	Long Beach	90806	(562) 218-1868	(562) 591-0346	8
OC	13741 Foothill Boulevard, Suite 230	Sylmar	91342	(818) 833-9789	(818) 833-9790	2
OC	6180 Laurel Canyon Boulevard, Suite 275	North Hollywood	91606	(818) 985-0560	(818) 985-7195	2
OC	2171 Torrance Boulevard	Torrance	90501	(310) 787-1335	(310) 787-1809	8
OC	1614 West Temple Street	Los Angeles	90026	(213) 353-9429	(213) 353-4742	4
RS	2120 Williams Street, Building 2 & 3	Long Beach	90810	(562) 388-8121	(562) 388-7991	8
DCH	1460 North Lake Avenue, Suite 107	Pasadena	91104	(626) 398-3796	(626) 398-3895	3
OC	1460 North Lake Avenue, Suite 107	Pasadena	91104	(626) 398-3796	(626) 398-3895	3
RS	1919 North Beachwood Drive	Los Angeles	90068	(323) 463-4266	(323) 962-6721	4
OC	1540 East Colorado Street	Glendale	91205	(818) 247-8180	(818) 247-6649	2
RS	4969 Sunset Boulevard	Los Angeles	90027	(323) 660-8042	(323) 660-9265	4
RS	515 East 6th Street, 9th Floor	Los Angeles	90021	(213) 627-8002	(213) 622-6831	4
OC	145 West 22nd Street	Los Angeles	90007	(213) 741-3744	(213) 741-3784	6
RS	1355 South Hill Street	Los Angeles				4
OC	8005 South Figueroa Street			. ,	· · ·	6
RS	8005 South Figueroa Street	Los Angeles		· · ·	· · ·	6
	DCH OC OC OC OC OC RDTX RS RS RS OC OC OC OC OC OC CC RS DCH OC RS OC RS CC RS CC RS OC RS OC	DCH2101 Magnolia AvenueOC18646 Oxnard StreetOC18549 Roscoe BoulevardOC7101 Baird AvenueOC44447 North 10th Street WestOC2101 Magnolia AvenueRDTX18646 Oxnard StreetRS44447 North 10th Street WestRS18646 Oxnard StreetRS18646 Oxnard StreetRS18646 Oxnard StreetRS2101 Magnolia AvenueOC13741 Foothill Boulevard, Suite 230OC6180 Laurel Canyon Boulevard, Suite 275OC2171 Torrance BoulevardOC1614 West Temple StreetRS2120 Williams Street, Building 2 & 3DCH1460 North Lake Avenue, Suite 107OC1460 North Lake Avenue, Suite 107OC1540 East Colorado StreetRS4969 Sunset BoulevardRS515 East 6th Street, 9th FloorOC145 West 22nd StreetRS1355 South Hill StreetOC8005 South Figueroa Street	DCH2101 Magnolia AvenueLong BeachOC18646 Oxnard StreetTarzanaOC18549 Roscoe BoulevardNorthridgeOC7101 Baird AvenueResedaOC2101 Magnolia AvenueLong BeachOC2101 Magnolia AvenueLong BeachRDTX18646 Oxnard StreetTarzanaRS44447 North 10th Street WestLancasterRS18646 Oxnard StreetTarzanaRS18646 Oxnard StreetTarzanaRS18646 Oxnard StreetTarzanaRS2101 Magnolia AvenueLong BeachOC13741 Foothill Boulevard, Suite 230SylmarOC6180 Laurel Canyon Boulevard, Suite 275North HollywoodOC2171 Torrance BoulevardTorranceOC1614 West Temple StreetLos AngelesRS2120 Williams Street, Building 2 & 3Long BeachOC1460 North Lake Avenue, Suite 107PasadenaOC1540 East Colorado StreetGlendaleRS4969 Sunset BoulevardLos AngelesOC145 West 22nd StreetLos Angeles	DCH2101 Magnolia AvenueLong Beach90806OC18646 Oxnard StreetTarzana91356OC18549 Roscoe BoulevardNorthridge91234OC7101 Baird AvenueReseda91335OC44447 North 10th Street WestLancaster93534OC2101 Magnolia AvenueLong Beach90806RDTX18646 Oxnard StreetTarzana91356RS44447 North 10th Street WestLancaster93534RS18646 Oxnard StreetTarzana91356RS2101 Magnolia AvenueLong Beach90806OC13741 Foothill Boulevard, Suite 230Sylmar91342OC6180 Laurel Canyon Boulevard, Suite 275North Hollywood91606OC2171 Torrance BoulevardTorrance90501OC1614 West Temple StreetLos Angeles90026RS2120 Williams Street, Building 2 & 3Long Beach91810DCH1460 North Lake Avenue, Suite 107Pasadena91104OC1540 East Colorado StreetGlendale91205RS4969 Sunset BoulevardLos Angeles90027RS515 East 6th Street, 9th FloorLos Angeles90027OC145 West 22nd StreetLos Angeles90007RS1355 South Hill StreetLos Angeles90007RS1355 South Hill StreetLos Angeles90007OC8005 South Figueroa StreetLos Angeles90015	DCH 2101 Magnolia Avenue Long Beach 90806 (562) 218-1868 OC 18646 Oxnard Street Tarzana 91356 (818) 996-1051 OC 18549 Roscoe Boulevard Northridge 91234 (818) 654-3950 OC 7101 Baird Avenue Reseda 91335 (818) 342-5897 OC 44447 North 10th Street West Lancaster 93534 (661) 726-2630 OC 2101 Magnolia Avenue Long Beach 90806 (562) 218-1868 RDTX 18646 Oxnard Street Tarzana 91356 (818) 996-1051 RS 44447 North 10th Street West Lancaster 93534 (661) 726-2630 RS 18646 Oxnard Street Tarzana 91356 (818) 996-1051 RS 2101 Magnolia Avenue Long Beach 90806 (562) 218-1868 OC 13741 Foothill Boulevard, Suite 230 Sylmar 91342 (818) 833-9789 OC 6180 Laurel Canyon Boulevard, Suite 275 North Hollywood 91606 (819) 985-0560 OC 1614 West Temple Street Los Ang	DCH 2101 Magnolia Avenue Long Beach 90806 (562) 218-1868 (562) 591-0346 OC 18646 Oxnard Street Tarzana 91356 (818) 996-1051 (818) 345-3827 OC 18549 Roscoe Boulevard Northridge 91234 (818) 661,726-2630 (818) 709-6435 OC 44447 North 10th Street West Lancaster 93534 (661) 726-2635 OC 2101 Magnolia Avenue Long Beach 90806 (562) 218-1868 (562) 591-0346 RDTX 18646 Oxnard Street Tarzana 91356 (818) 996-1051 (818) 654-3827 RS 44447 North 10th Street West Lancaster 93534 (661) 726-2635 RS 18646 Oxnard Street Tarzana 91356 (818) 996-1051 (818) 654-3827 RS 2101 Magnolia Avenue Long Beach 90806 (562) 218-1868 (562) 591-0346 OC 13741 Foothill Boulevard, Suite 230 Syl

Modality Legend	
Modality	Modality description
DCH	Day Care Habilitative Services
DCH (DD)	Day Care Habilitative Services (Dual Diagnosed Services)
OC	Outpatient Counseling
ONTMS	Outpatient Narcotic Treatment Maintenance Services
ONTPDTX	Outpatient Narcotic Treatment Program Detoxification Services
RDTX	Residential Medical Detoxification Services
RS	Residential Services

Countywide Criminal Justice Coordination Committee

Proposition 36 Executive Steering Committee

<u>Roster</u> 2003-04

Superior Court

LUNA, Ana Maria, CHAIR Judge

TYNAN, Michael Judge

CICHY, Susan Central Administrator, Criminal Courts

Countywide Criminal Justice Coordination Committee

SHUTTLEWORTH, Peggy Executive Director

<u>Alcohol and Drug Program</u> <u>Administration</u>

OGAWA, Patrick L. Director

MORRIS LOWE, Carol Planning Director, Planning Division

HOANG, David Director Information Systems Division

District Attorney's Office

RUBIN, Lael R. Deputy District Attorney

SPILLANE, John Director, Region II Branch and Area Operations **Public Defender's Office**

CLEM, Carol A. Head Deputy

Probation Department

DAVIES, David M. Chief, Adult Field Services Bureau

Internal Services Department

NEWBLE, Rochelle Principal Programmer Analyst

California Association of Alcohol and Drug Program Executives

SENELLA, Albert M. Chief Operating Officer Tarzana Treatment Center

<u>Narcotics and Dangerous Drugs</u> <u>Commission</u>

GENTILE, Lawrence President Behavioral Health Services